OPEN ACCESS



TRAPPIST Habitable Atmosphere Intercomparison (THAI) Workshop Report

Thomas J. Fauchez^{1,2,3}, Martin Turbet⁴, Denis E. Sergeev⁵, Nathan J. Mayne⁶, Aymeric Spiga⁷, Linda Sohl^{8,9},

Prabal Saxena^{1,3,10}, Russell Deitrick¹¹, Gabriella Gilli¹², Shawn D. Domagal-Goldman^{1,3,13}, François Forget⁷, Richard Consentino^{1,10}, Rory Barnes^{13,14}, Jacob Haqq-Misra^{13,15}, M. J. Way^{3,8,16}, Eric T. Wolf^{3,13,17}, Stephanie Olson¹⁸, Jaime S. Crouse^{1,3,19}, Estelle Janin²⁰, Emeline Bolmont⁴, Jérémy Leconte²¹, Guillaume Chaverot⁴, Yassin Jaziri²¹, Kostantinos Tsigaridis^{8,9}, Jun Yang²², Daria Pidhorodetska^{1,23}, Kostantinos Tsigaridis^{8,9}, Jun Yang²¹, Daria Pidhorodetska^{1,23}, Kostantinos Tsigaridis^{8,9}, Kostantinos Tsigaridis^{8,9}, Jun Yang²¹, Daria Pidhorodetska^{1,23}, Kostantinos Tsigaridis^{8,9}, Kostantinos Tsigaridis^{8,9}, Jun Yang²¹, Daria Pidhorodetska^{1,23}, Kostantinos Tsigaridis^{8,9}, Kostantinos^{1,1}, Kostantinos

Ravi K. Kopparapu¹^(b), Howard Chen^{24,25}^(b), Ian A. Boutle^{6,26}^(b), Maxence Lefevre²⁷^(b), Benjamin Charnay²⁸^(b), Andy Burnett²⁹,

John Cabra²⁹, and Najja Bouldin²⁹

¹NASA Goddard Space Flight Center, 8800 Greenbelt Road, Greenbelt, MD 20771, USA

² Goddard Earth Sciences Technology and Research (GESTAR), Universities Space Research Association, Columbia, MD, USA ³ NASA GSFC Sellers Exoplanet Environments Collaboration, USA

⁴ Observatoire Astronomique de l'Université de Genève, Université de Genève, Chemin des Maillettes 51, 1290 Versoix, Switzerland

⁵ Department of Mathematics, College of Engineering, Mathematics, and Physical Sciences, University of Exeter, EX4 4QF, UK

⁶ Department of Astrophysics, College of Engineering, Mathematics, and Physical Sciences, University of Exeter, Exeter, EX4 4QL, UK

⁷ Laboratoire de Météorologie Dynamique (LMD/IPSL), Centre National de la Recherche Scientifique, Sorbonne Université, École Normale Supérieure, École

Polytechnique, Paris, France

⁸ NASA Goddard Institute for Space Studies, New York, NY 10025, USA

⁹ Center for Climate Systems Research, Columbia University, New York, NY, USA

University of Maryland College Park, MD 20742, USA

¹¹ Center for Space and Habitability, University of Bern, Gesellschaftsstrasse 6, CH-3012, Bern, Switzerland

¹² Instituto de Astrofísica e Cincias do Espao (IA), Tapada da Ajuda, Edificio Leste-2 piso, 1349-018, Lisbon, Portugal

NASA NExSS Virtual Planetary Laboratory, Seattle, WA, USA

¹⁴ Astronomy Department, University of Washington, Box 951580, Seattle, WA 98195, USA ¹⁵ Blue Marble Space Institute of Science, Seattle, WA, USA

¹⁶ Theoretical Astrophysics, Department of Physics and Astronomy, Uppsala University, Uppsala, Sweden

Laboratory for Atmospheric and Space Physics, University of Colorado Boulder, Boulder, CO, USA

¹⁸ Department of Earth, Atmospheric, and Planetary Science, Purdue University, West Lafayette, IN 47907, USA

¹⁹ Center for Research and Exploration in Space Science and Technology II (CRESST II)/Southeastern Universities Research Association (SURA), 1201 New York Avenue, NW, Washington, DC 20005, USA

²⁰ University College London, Mathematical and Physical Sciences faculty, Natural Sciences Department, UK

²¹ Laboratoire d'astrophysique de Bordeaux, Univ. Bordeaux, CNRS, B18N, allée Groffroy Saint-Hilaire, Pessac, F-33615, France

²² Department of Atmospheric and Oceanic Sciences, School of Physics, Peking University, Beijing, 100871, People's Republic of China

Department of Earth and Planetary Sciences, University of California, Riverside, CA, USA

²⁴ Department of Earth and Planetary Sciences, Northwestern University, Evanston, IL 60202, USA

²⁵ Center for Interdisciplinary Exploration & Research in Astrophysics (CIERA), Evanston, IL 60202, USA ²⁶ Met Office, FitzRoy Road, Exeter, EX1 3PB, UK

²⁷ Atmospheric, Oceanic and Planetary Physics, University of Oxford, Oxford, UK

²⁸ LESIA, Observatoire de Paris, Université PSL, CNRS, Sorbonne Université, Université de Paris, 5 Place Jules Janssen, F-92195 Meudon, France ²⁹ Knowingswitting 7003 Seminola El 33772 USA

Knowinnovation, 7903 Seminole Boulevard, Suite 2303 Seminole, FL 33772, USA

Received 2020 December 13; revised 2021 March 24; accepted 2021 March 30; published 2021 June 8

Abstract

The era of atmospheric characterization of terrestrial exoplanets is just around the corner. Modeling prior to observations is crucial in order to predict the observational challenges and to prepare for the data interpretation. This paper presents the report of the TRAPPIST Habitable Atmosphere Intercomparison workshop (2020 September 14-16). A review of the climate models and parameterizations of the atmospheric processes on terrestrial exoplanets, model advancements, and limitations, as well as direction for future model development, was discussed. We hope that this report will be used as a roadmap for future numerical simulations of exoplanet atmospheres and maintaining strong connections to the astronomical community.

Unified Astronomy Thesaurus concepts: Exoplanet atmospheres (487)

1. Executive Summary

1.1. Objectives

The primary purpose of the workshop was to bring together a wide variety of participants in the exoplanet atmospheres community and beyond (solar system and Earth Sciences) to discuss 3D general circulation models (sometimes also known

Original content from this work may be used under the terms (cc) of the Creative Commons Attribution 4.0 licence. Any further distribution of this work must maintain attribution to the author(s) and the title of the work, journal citation and DOI.

as global climate models, GCMs) in the context of exoplanet climates and atmospheric characterization. Specifically, the TRAPPIST Habitable Atmosphere Intercomparison (THAI) project and workshop focused on the modeling of TRAPPIST-1e, as it represents perhaps the best candidate for observation and atmospheric characterization of a terrestrial-size exoplanet in the habitable zone. The THAI project was used as a vector for comparisons and discussions between the various GCMs that are currently commonly used for modeling terrestrial extrasolar planets. Particular attention was given to key parameterizations such as surface properties, moist convection, water clouds, radiative transfer, and non-local thermodynamic

equilibrium (LTE) processes. Finally we also discussed how 1D models, such as energy balance models (EBMs) or singlecolumn radiative-convective models, complement 3D models for exoplanet studies.

1.2. Organization

Due to the COVID-19 pandemic, the THAI workshop was held virtually, instead of in person, as was originally planned. The Scientific Organizing Committee (SOC) consisted of Thomas J. Fauchez, Shawn D. Domagal-Goldman, Ravi Kumar Kopparapu, Linda Sohl, Martin Turbet, Michael J. Way, and Eric T. Wolf. The THAI SOC worked with Knowinnovation (https://knowinnovation.com/), a company led by Andy Burnett and assisted by Najja Bouldin and John Cabra, to build the conference website and to organize the live discussions. Each talk (26 of about 12–15 minutes in length) was prerecorded by the speakers and uploaded to the conference website at least a week before the live part of the workshop (September 14 to 16). The talks are also permanently available on the NExSS Youtube channel.³⁰ The workshop attendees were therefore able to watch the presentations in advance and write questions to the speakers. Live sessions were limited to three hours per day (9 am to 12 pm EDT) divided into three parts: (1) questions and answer (Q & A) session about the prerecorded talks, (2) coffee break in a 2D virtual reality space, and (3) breakout discussions. Having an important part of the workshop offline helped to mitigate the impact of the time zone differences and travel issues, allowing more people, especially from underrepresented groups, to attend.

1.3. Main Outcomes

This workshop's main scientific result is the intercomparison of four mature 3D GCMs used for simulating terrestrial climates; this will be presented in three separate papers as part of a special issue of the *Planetary Science Journal*. During the workshop, the intermodel differences in the convection and cloud parameterizations have been highlighted as key culprits for disagreements between simulated climates. This necessitates future model development in this area of climate modeling, particularly given the importance of clouds and hazes in the observation and characterization of exoplanetary atmospheres. Furthermore, the dominance of one surface type or another-e.g., ice, land, or ocean-alters the planetary albedo that can significantly influence climate and habitability (Section 4.4). Latitudinal EBM simulations either underestimate or overestimate the strong day-night side contrast for synchronously rotating planets, although a longitudinal EBM can provide better representation of the temperature contrast between hemispheres (Section 4.7). A two-column approach (day and night sides) shows promising results to capture the globally averaged surface temperature and some degree of the hemispheric asymmetries. In the various discussions during the workshop, certain aspects of model intercomparison and potential areas of improvement were found to be shared with similar questions of modeling atmospheres of solar system planets, including Earth. Concerns were raised over the carbon footprint of GCM simulations mostly due to the electricity demand of supercomputers.

Performing runs responsibly and optimizing the GCM to reduce the computational time have been identified as the best mitigation strategy, and this report also recommends that future studies that use GCMs evaluate the amount of CO_2 emissions related to the modeling activities and disclose it in the paper. However, those considerations should not prevent researchers from performing the numerical experiments required by their science investigations. Finally, we need to advance aspects of diversity, inclusivity, belonging, and justice in the field. This will require multiple efforts at both the individual level and at the group and community levels. The long-term positives from such efforts will improve both the community we do our research within and the products from that community.

This workshop report is structured as follows. In Section 2 we introduce the THAI project and how Earth and solar system intercomparisons can help us to build meaningful ones for the exoplanet community. In Section 3 we discuss how GCMs are crucial to predict and interpret exoplanet observations. We then review in Section 4 GCM parameterizations for exoplanets, their limits, and the developments needed. In Section 5 we show the results of a survey filled by the workshop participants concerning the future of exoplanet GCMs. We follow in Section 6 by discussing diversity, equity, and inclusion in the community. Finally conclusions and perspectives are given in Section 7.

2. General Discussions about Intercomparisons

In this section we present the THAI project, and we discuss how current Earth and solar system intercomparisons can help us to build successful ones for exoplanets.

2.1. GCM Intercomparisons for Earth and beyond

No object in space is more well studied and has as significant a data set regarding its extant and past state as Earth. Indeed, much of the understanding of planets in our solar system and exoplanets has been informed by principles gleaned from the study of different processes on Earth. This is especially true when considering the impact of geophysics on the modeling of exoplanets using GCMs.

The development of GCMs for Earth science studies has enabled their use for other planets. But, there are also key ways in which exoplanet GCM simulations can in turn improve our understanding of the Earth system and its evolution. At a fundamental level, exoplanet GCM simulations inherently act as a means of stress testing and phase-space exploration that can then be applied to Earth-tuned models. Due to the wide range of conditions that may exist on exoplanets, GCM simulations are typically run with lower complexity than leading Earth-tuned models but explore conditions over a wider phase space that may lie at the limits of the model's physical validity. The results from these models can expose minor bugs or clarify the effects of varying specific parameters that can potentially feed back to Earth-tuned models and the geophysics assumptions that underpin them.

The lesser expense of these simpler exoplanet GCM simulations and their tendency to explore this wider phase space also has a more direct influence on the understanding of the effect of certain features of geophysics on Earth. Simulations that explore the general effects of variations in bulk geophysical parameters or of external parameters are now often run for a range of exoplanet parameters or for a broad

³⁰ https://www.youtube.com/channel/UCb0gqdGHntaPKxEuvc88Irg

suite of terrestrial planets (Wolf et al. 2017; Way et al. 2018). These simulations and their findings can then provide a library of outcomes and lessons that can be applied to specific geophysical conditions on simulations of the extant Earth or for paleo-Earth climate simulations.

In this subsection, we review briefly some of the highlights of previous Earth, solar system, and exoplanet intercomparisons.

2.1.1. The TRAPPIST Habitable Atmosphere Intercomparison (THAI)

Preliminary results of the THAI intercomparison (Fauchez et al. 2020) have been published. Four atmospheric compositions have been simulated by the four GCMs (see Appendix A.1). The simulated atmospheres include two dry (no surface liquid water) benchmark cases, "Ben1" and "Ben2," presented by Martin Turbet (https://www.youtube.com/watch?v=B8a2-G8NmmA), with the atmospheric compositions of 1 bar of N_2 , 400 ppm of CO_2 , and a pure 1 bar of CO_2 , respectively, and two moist habitable cases "Hab1" and "Hab2," with a global ocean and the same respective atmospheric compositions, presented by Thomas J. Fauchez (https://www.youtube.com/watch?v=kYLbp_BrJFs). The overall outcome of the Ben1 and Ben2 cases is a good agreement between the four GCMs in terms of surface and atmospheric fields. However, we note some differences in the circulation regime, which manifest a sensitivity of TRAPPIST-1e simulations to GCM setup due to a combination of planetary parameters, noted, e.g., in Sergeev et al. (2020). Synthetic transmission spectra have been produced by the Planetary Spectrum Generator (PSG; Villanueva et al. 2018), and they are in good agreement between the models as long as the top of the atmosphere is extended (assuming an isothermal atmosphere and fixed gas mixing ratio) up to about 100 km (10^{-7} and 10^{-10} bar for Ben1 and Ben2, respectively). Without this extension, the strongest absorption features of CO_2 are truncated. Concerning the Hab1 and Hab2 cases, clouds are the largest source of discrepancies between the models, as expected, due to differences in convection (Section 4.3), bulk condensation, cloud microphysics, boundary layer, and other parameterizations, and their coupling with atmospheric dynamics and radiation. The altitude and thickness of the cloud deck at the terminators impact the simulated transmission spectra, leading to about 20% differences between the models on the number of transits required to detect those atmospheres with the James Webb Space Telescope (JWST) at a 5σ confidence level. More details on the Ben1 and Ben2 simulations, Hab1 and Hab2 simulations, and the impact on observable transmission spectra and thermal phase curves will be presented in three follow-up papers. We also welcome other modeling groups to join THAI at any time. Interest has been shown from the THOR (Deitrick et al. 2020) and Isca (Vallis et al. 2018) GCM groups that we hope to host and compare results soon, while the Exeter Exoplanet Theory Group (EETG) will contribute results from the Unified Model's (UM) replacement, LFRic (Adams et al. 2019), in the future.

Once JWST data for TRAPPIST-1e are available, GCM output will be compared to observational data. We expect such comparison will lead to a new set of simulations and to further validation of model performance against terrestrial exoplanet data. It is important to maintain and improve the level of collaboration between the exoplanet GCM community (including THAI) and the observational community. The "TRAPPIST-1 JWST Community Initiative" (Gillon et al. 2020) is particularly relevant as it aims to develop a coordinated framework to study TRAPPIST-1 planets with JWST from both the observational and theoretical/ modeling levels.

2.1.2. Model Intercomparisons across Stellar Spectral Types (Yang et al. 2016, 2019c)

Yang et al. (2016) compared the differences in 1D radiative transfer calculations among two line-by-line codes (SMART and LBLRTM), a moderate resolution code (SBART), and four low-resolution codes that are used in GCMs (CAM3, CAM4 Wolf, LMD-G, and AM2). Note that CAM4 Wolf would eventually become ExoCAM; see Appendix A.1.1. The atmospheric composition was set to 1 bar of N₂, 376 ppmv CO_2 , and variable H₂O. They showed that there are small differences between the models when the surface temperature is lower than about 300 K. At higher temperatures, such as 320-360 K, the differences between the models could be tens of watts per square meter. The source of the differences is mainly from water vapor radiative transfer calculations in both shortwave and longwave. The differences are larger for shortwave than longwave and also for an M-dwarf spectrum than a solar spectrum. These results suggest that radiative transfer codes should be verified first (such as the absorption and continuum behavior of water vapor) before being used in an exoplanet GCM especially when targeting planets with hot climates or to estimate the inner edge of the habitable zone. Notably, an important lesson learned from this study is that the adequate performance of shortwave radiative transfer for warm moist atmospheres is contingent upon sufficiently resolving the near-IR H₂O spectral absorption bands and windows, particularly when considering irradiation from M-dwarf stars.

Yang et al. (2019c) compared the differences of 3D GCM simulation results on a rapidly rotating aqua planet receiving a G-star spectral energy distribution and on a tidally locked aqua planet receiving an M-star spectral energy distribution. Several GCMs were considered, including various versions of CAM, the LMD-G, and the AM2 GCM (Anderson et al. 2004) They found a relatively small difference (<8 K) in global mean surface temperature predicted by various GCM for cloudy planets orbiting a G star but rather large differences (20-30 K) for cloudy planets orbiting M stars. These discrepancies are due to differences in the atmospheric dynamic, clouds, and radiative transfer. Clouds are the largest difference between the models. The interactions between radiative transfer (such as shortwave absorption by water vapor) and atmospheric circulation can influence the atmospheric relative humidity and therefore affect the surface temperature.

2.1.3. GCM Intercomparisons for Solar System Planets

Mars—Several GCM intercomparison efforts were arranged in the Mars atmosphere modeling community as soon as enough teams could contribute to such a project. They were organized in advance of two workshops that helped structure the community just like the 2020 THAI workshop did, although no official reports were published in the literature. The first meeting was the "Mars GCM intercomparison workshop" organized at Oxford University, United Kingdom, 1996 July 22–24. It was later followed by the first "Mars atmosphere modeling and observations," which took place in Granada (Spain) on 2003 January 13–15. In both cases, instructions were sent to the different teams to prepare comparable simulations in advance, and volunteers analyzed the simulations by comparing the zonal mean fields and the predicted planetary waves. Radiative transfer models were also compared for specific test cases (as announced by Harri et al. 2003). These efforts showed that, most of the time, significant differences could always be attributed to different settings in the models and that it was difficult to reach profound scientific conclusions from such organized intercomparisons. Mars GCM teams later focused on comparing their models with the numerous observational data sets that became available in the 2000s. Nevertheless, specific intercomparison studies have continued being conducted to study phenomena or altitude ranges for which not much observational data are available (e.g., González-Galindo et al. 2010; Wilson et al. 2014) or to compare model predictions at a mission landing site (e.g., Kass et al. 2003; Newman et al. 2020).

Venus and Titan-Similarly, intercomparison campaigns have been organized in the Titan and Venus GCM communities, which reached a sufficient stage of development a few years after the Martian case. In practice, because on Venus and Titan the problem of superrotation is so striking and challenging for the GCMs, the most interesting comparisons actually focused on the behavior of the various dynamical cores and their ability to simulate superrotation and conserve angular momentum (Lebonnois et al. 2012, 2013; see also Section 4.2.1). These studies revealed that various dynamical cores, which would give very similar results in Earth or Mars conditions, can predict very different circulation patterns in Venus-like conditions. Recently, a detailed Titan climate model intercomparison has been organized, with the motivation of preparing the planned Dragonfly Titan lander mission (Lora et al. 2019), like intercomparison studies done for Mars to prepare for a mission landing. On the basis of the acceptable agreement between the different models, the authors conclude that the "low-latitude environment on Titan at this season is now fairly well constrained," which is reassuring when preparing an ambitious mission like Dragonfly.

Snowball Earth-A noticeable GCM intercomparison has been presented in Abbot et al. (2012) concerning the impact of clouds in the snowball Earth deglaciation. Six different GCMs were on board the intercomparison. They found that clouds could warm a snowball Earth enough to reduce the amount of CO₂ required for deglaciation. But because the amount of clouds varies from one model to another, the amount of CO₂ required differs by one order of magnitude depending on the model. This intercomparison highlights clouds as an important source of discrepancies between the GCMs.

2.2. Ideas for Advancing Exoplanet Model Intercomparisons

2.2.1. The Coupled Model Intercomparison Project (CMIP) as a Guide for "ExoMIPs"

In planning future community-based exoplanet model intercomparisons ("ExoMIPs") like the THAI project, it is useful to consider the 25 yr history of the future Earth-focused Coupled Model Intercomparison Project (CMIP). This discussion has been presented at the THAI workshop by Linda Sohl.

CMIP is perhaps best known now for its contributions to the periodic assessments issued by the Intergovernmental Panel on Climate Change (see, e.g., IPCC report 2013, https://www. ipcc.ch/report/ar5/wg1/), but it began in 1995 as an

independent project of the World Climate Research Program (WCRP). Over the years, CMIP has grown from an effort to use simple global coupled ocean-atmosphere GCM experiments, with interactive sea ice and land models, to separate natural climate variability from human-induced climate change (Covey et al. 2003), to the exploration of a variety of sophisticated climate change scenarios, using GCMs with ever-more complex capabilities that include chemistry and higher-resolution dynamical interactions (Eyring et al. 2016), as well as specialized ancillary investigations (e.g., the various projects under the Paleoclimate Modelling Intercomparison Project, or PMIP³¹). The history of the CMIP experience highlights four key considerations that would benefit any future exoMIP effort:

Context/Rationale: Establish how the MIP will advance the state of knowledge and/or the state of the art. CMIP's overall experiment designs are developed as an outgrowth of the WCRP Grand Challenges,³² which are updated periodically via community input. These Grand Challenges, which encompass observational, theoretical, and modeling-based research, are meant to:

- 1. Identify the key research questions needing to be addressed in order to move the field forward in a substantive way, as well as the barriers to progress (what do we need to learn next, and what stands in the way?);
- 2. Define effective and measurable performance metrics (how will we know we have been successful in achieving our goals?);
- 3. Provide storylines that engage a broad interested audience, from the media and general public to scientists from other disciplines (how can we attract future talent and improving interdisciplinary connections?).

Planetary science and astrobiology do not have an internationally defined set of grand challenges as such. However, documents such as the NASA Astrobiology Strategy³³ and AstRoMap European Astrobiology Roadmap³⁴ outline research topics of interest for advancing the field, and not surprisingly, there is overlap that can help narrow the context and rationale of an exoplanet MIP. An ExoMIP should strive to make connections with as many of these topics as is plausible: linking the MIP rationale to broad themes of community-wide interest is to our advantage in connecting to our fellow researchers whose focus is on theory, field work, or observations.

Experiment Design: Encourage broad participation by planning core experiments with low entry barriers for most groups, with specialized subprojects as needed. One of the benefits of MIPs, from a model development standpoint, is that comparisons across multiple models can illustrate which model design/parameterization approaches provide the most robust results. Thus, the more models we can encourage to participate in a given MIP, the better for the community. The participation of any one modeling group in an MIP is going to be limited by three factors: the technical requirements of the MIP (how intensive is the setup process for the experiments?), the

³¹ https://pmip.lsce.ipsl.fr/

³² https://www.wcrp-climate.org/grand-challenges/grand-challenges-

overview 3³³ https://astrobiology.nasa.gov/research/astrobiology-at-nasa/astrobiologystrategy/

³⁴ https://www.liebertpub.com/doi/full/10.1089/ast.2015.1441

available resources (how much computing time is available?), and expertise on hand (are there enough people with the necessary model knowledge and time to run all the experiments?).

CMIP has taken the approach of defining a limited set of required core experiments that are easy to implement (e.g., Eyring et al. 2016). This lowers the entry barrier to groups interested in joining and improves the chances of useful outcomes beneficial to the community. More complex scenarios, specialized topics, and extended parameter space are addressed through related MIPs,³⁵ which attract groups that have the additional resources, interest, and expertise available. For an ExoMIP, it is conceivable that a similar design could focus on global-scale core experiments with simple forcing changes (stellar insolation, relatively thin atmospheres/ oceans), and some of the related MIPs could engage with 1D/EBM models on details of atmospheric composition/ radiative forcing.

MIP Logistics: Plan realistic schedules for experiment completion and group analyses/manuscript preparation. Keeping model groups focused and reaching project milestones in a timely fashion are important for the overall success of an MIP. CMIP and the related MIPs typically establish these schedules via community planning workshops, where ideas for experiments and additional "rules of engagement" regarding MIP participation are also defined in advance. These MIP protocols should then be published as close to the official start of a MIP project as possible so that additional groups not involved in the planning workshops can also make a timely decision to participate.

Data Sharing: When/how to release experiment results for broadest impact? On this topic, CMIP and some of the related MIPs—mainly the PMIP projects—handle data sharing differently. Because the groups contributing to CMIP are frequently not entirely the same as researchers conducting multimodel evaluations of the experiment results, data are released immediately to the community. In contrast, the specialized PMIP project experiments are often run and evaluated by the MIP participants themselves. In the latter case, a data embargo is often declared until the first group papers are published, as part of the agreed-upon project schedule. An ExoMIP might want to consider a similar data embargo as part of a community agreement not to publish each other's work prematurely.

Data-sharing logistics are a more complicated issue. No ExoMIP will have the vast resources currently available to CMIP for data sharing, so at present any data sharing is likely to happen on an ad hoc basis. However, it is possible to develop community standards for what and how data should be shared. While raw model output and some accompanying postprocessing scripts might provide maximum flexibility to fellow modelers, model results that have already been postprocessed into file formats such as netCDF for map views and plain text for line plots allow the broadest possible audience—from fellow scientists who are not modelers, to educators and students—to work with and learn from the output with the help of free apps.

5

2.2.2. Planning Workshop Themes for Rocky Exoplanet Model Intercomparisons

The beginning of the first network of exoplanet model intercomparison is a great time to address organizational challenges, and it should be a top priority for the community.

In order to advance intermodel comparisons for exoplanet study, a first-order requirement is a collaboration workshop for the community to discuss key issues, especially regarding data to be shared (and how to share it), which would be very important for establishing standards and best practices for intercomparisons going forward. A formal intercomparison workshop could be organized for roughly one year after the THAI workshop (fall 2021), which would allow time for planning the workshop and getting funding support to encourage participation.

We can expect that an intercomparison workshop would produce documentation about best practices for model intercomparisons and, most importantly, produce a community consensus on how to share data so that a common repository (to be identified) would host a comprehensive set of common diagnostic outputs that are most important for addressing the science questions asked (e.g., which diagnostic attributes contribute most to the synthetic spectral signatures of interest for observational programs?) and yet do not overwhelm potential users or the repository itself with ancillary diagnostics/large data files.

To compare GCMs, even to one another, we must necessarily address a range of cases (by bracketing singlepoint cases with increasingly complex physics included sequentially, etc.). This requires a clearly defined question (e.g., "is this climate sensitive predominantly to clouds or surface water reservoir effects?") with the goal of producing concrete test cases (that is, with an exhaustive list of clearly stated parameters) and testable predictions so that it is possible to differentiate possible states. Having a clear, welldefined question, in conjunction with a concise list of simulations and deliverables, is necessary to ensure that requirements for participation can be met within realistically allocatable work efforts for such projects. Transparency with respect to set parameters also ensures reproducibility and provides diagnostic access for future tests and observations. Future observational modes further constrain important test deliverables (wavelength coverage and spectral resolution if spectroscopic, or dynamic/geologic/phenomenological diagnostics; spatial scales; arrival times; duration of observation or mission lifetime, etc.). If the models are too far away from one another, then how do each of the GCMs motivate those disparate results, and does this lead to additional testable predictions?

Given the abundance of "hidden" parameterizations in models, it can be difficult to assess whether a given model in a given part of parameter space matches observations for the "right" reason (e.g., the same physical driver as the primary control in both the model and the planetary environment) versus a confluence of other effects. Further intercomparison work can elucidate some of these factors, but it is unlikely that they will all become explicit dependencies, even with additional documentation. Note that potential new observables outside current capabilities and ones where additional precision would refine parameter ranges also help to steer future mission development, which then feeds back into how close the models are to ground truth. Continued

³⁵ https://www.wcrp-climate.org/modelling-wgcm-mip-catalogue/ modelling-wgcm-cmip6-endorsed-mips

intercomparisons require continued funding, and given the dependence of adequate documentation, this suggests the need for clear funding lines for the development of testing frameworks (either for a single model or as part of a new or ongoing collaboration), validation, documentation, etc. GCM model development work is costly, and national laboratories like NCAR or GISS typically hire software engineers to support the scientists. The exoclimate community is young, and the scientists generally lack such support, hampering progress. Lastly, reducing the model output to a single metric (e.g., generic climate state or spectral signature produced) is an additional constraint (metasensitivity?), suggesting that disagreeing models may "agree" in some diagnostic sense. This would help to identify additional directions to explore, such as broadening the parameter space identified initially, or through secondary observables (diurnal/seasonal variability, etc.).

Finally, we would also recommend that potential intercomparison contributors think beyond the goal of "what does this planet simulation look like from the observation perspective?" Three-dimensional GCMs in particular produce a wide variety of diagnostic outputs that are interesting and relevant to understanding the potential habitability of a particular world configuration as well as model performance, but these do not necessarily produce directly observable results. This is especially true knowing that some observables that we have currently identified may be in fact unobservable and that new ones will eventually be found later. Current modeling should therefore not be only constrained by the current set of possible observables.

2.2.3. Discussing and Building the Climates Using Interactive Suites of Intercomparisons Nested for Exoplanet Studies (CUISINES)

In the upcoming era of JWST, it becomes essential to focus community effort on benchmarking/comparing/validating the performance of exoplanet climate models, both with respect to other models and to observations (when available). As noted in Section 2.2.1, model intercomparisons have been widely used for decades by the Earth science community in this way, as a very valuable means to improve model reliability, mitigate model dependencies, track down bugs, and provide benchmarks for new models. While individual intercomparison projects should have their own clearly defined protocols, the exoplanet community would benefit also from a metaframework-essentially, a framework for designing model intercomparison projects. This metaframework is what we propose with CUISINES. This framework would be open from 0D to 3D models as well as radiative transfer models and not limited only to rocky exoplanets. One of the first steps in establishing this metaframework will be to create a CUISINES committee and then to prepare a workshop on best practices for intercomparisons.

At the end of the THAI workshop, two future intercomparisons were already discussed: one between EBMs for ice belts and one between GCMs for cloud-free mini Neptunes (see Section 2.2.4 below). In the era of JWST, mini Neptunes and hot Jupiters in particular will require focused modeling efforts from the community. Other ideas for intercomparisons under the CUISINES metaframework are welcome.

2.2.4. Moving Beyond Rocky Planets: Envisioning a Mini-Neptune Model Intercomparison

A future THAI-equivalent GCM intercomparison project for mini Neptunes has been proposed during a breakout discussion. Mini Neptunes are the most abundant category of exoplanets that have been discovered so far and thanks to their larger size they will be more easily characterized through transmission spectroscopy with JWST. For now, there is a wide range of approaches considering mini Neptunes modeling so there is a significant need for an intercomparison to see what the differences are when everyone makes the same assumptions (more important for now than thinking about the more complicated physics we need to implement). For instance, aerosols are very challenging to include in mini Neptunes (Charnay et al. 2015a, 2015b, 2021); therefore, it has been suggested clear-sky simulations are considered as a start. Cloudiness has been shown to decrease with decreasing equilibrium temperature (Crossfield & Kreidberg 2017), which motivates the case for relatively cold temperatures (K2-18b; Benneke et al. 2019; Tsiaras et al. 2019; and colder), where less photochemical haze is expected. Gliese-436b could be a very good candidate with respect to the amount of data potentially available and the quality of constraints on the planetary parameters (Demory et al. 2007; Gillon et al. 2007; Lanotte et al. 2014; Ehrenreich et al. 2015; Bourrier et al. 2016; dos Santos et al. 2019, and references therein). Atmospheric compositions should be limited to common gases expected for these planets such as hydrogen, helium, water, methane, and carbon dioxide and surface pressures could range from few millibars to tens of bars. However, in order to take into account deep atmosphere effects on the upper atmosphere, which have been shown to be important for Titan (Lebonnois et al. 2012), it may require inclusion of pressures up to 10-100 bar which can subsequently increase the computational time (Wang & Wordsworth 2020). In a next step, the atmospheric compositions can be refined to include more processes to match with observations that JWST would have provided. Also, other models such as EBM and 1D radiative-convective models could be engaged, too.

3. GCM Simulations to Predict and Interpret Exoplanet Atmospheric Characterization

The strength of the exoplanet modeling community is in its close connection between scientists from numerous disparate fields, including astronomers, climate scientists, planetary scientists, and geophysicists. Knowledge from all of these fields should be leveraged when considering exoplanetary atmospheres, and inputs from each field can be incorporated into GCM simulations of exoplanetary climates. Due to the computational expense of GCMs, before conducting large sets of simulations, we tightly constrain the goals of our simulation sets. Given the observational limitations that will persist through the coming decade, from an astronomical perspective it would be most beneficial to prioritize categories of planets that are going to be definitively observable in the near future. We should compile a list of potential targets in the order of importance-this would help to distribute our computing resources more efficiently. Model development effort should then mainly be directed toward the most observable types of planet. For example, can we observe a Mars-like planet tidally locked to an M-dwarf star? Or are exo-Venuses our most realistic target? Astrobiological implications are an obvious motivation for simulating exoplanet atmospheres. However, the characterization of Earth-sized habitable worlds is far more challenging (and perhaps untenable) compared with the characterization of sub-Neptunes and larger worlds. One strategy for constraining habitable zones and habitability may lie first, paradoxically, in constraining uninhabitable regions in planet-phase spaces, thus allowing us to eliminate planets from the list of potentially habitable worlds. In other words, we have to be able to readily distinguish extreme atmospheric conditions from Earth-like atmospheres.

The simplest answer to what planets and parameter space will be a target of near-term observations are planets we can actually observe. Characterization of exoplanets is still challenging for most planets smaller than large Jupiter-sized planets, and the ability to characterize smaller planets is one of the highly anticipated open areas that JWST will explore. While the highest quality data from JWST with respect to characterization will be for hot Jupiters, there is still significant interest in characterizing rocky planets, if feasible, with JWST and extremely large telescopes (ELTs). The recognition that the characterization of potentially rocky planets may be the next frontier that is explored in exoplanet science is what has motivated much of the recent study of theoretical models of rocky planets. These theoretical studies of the different potential environments of rocky exoplanets and their potential observational signatures are key to ensuring that sufficient understanding exists for the interpretation of observations of rocky exoplanets when they are obtainable. In the intermediate range between Jupiter-sized planets and potentially rocky Earth-sized planets are the class of planets that may be the next truly characterizable planets in the near term, the so-called "mini Neptunes" and "super-Earths." These terms are meant to describe the mass and radius regime of these worlds as there is considerable uncertainty regarding their interior, surface, and atmospheric properties. However, it is precisely this uncertainty and the potential to extricate key parameters from observations of these worlds that make them potentially valuable probes of planetary formation, evolution, and habitability. Aside from the abundance of potential targets, super-Earths and small Neptunes also inhabit a potentially critical region of planetary parameter space. These planets likely bracket the point at which runaway accretion of a primary gaseous atmosphere occurs in the core accretion model (Pollack et al. 1996). Therefore, they bridge the structures of giant planets with thick hydrogen-/ helium-dominated atmospheres, to terrestrial planets with much thinner "secondary" atmospheres (Lopez & Fortney 2014), as well as being in the size range where irradiative evaporation becomes significant (Owen & Jackson 2012).

The array of observational techniques that will be used to extricate the properties of these worlds are both those that have been heavily used in the past and that are in the nascent stages of being leveraged. For the latter, emission spectroscopy may be a critical means by which to probe into deeper portions of the atmosphere, despite the presence of expected clouds and hazes. Ground-based observations will also be key, particularly high-resolution spectroscopy—possibly coupled with direct imaging—that may be diagnostic of composition and other atmospheric features using some of the large planned near-term ground-based telescopes (Snellen et al. 2015; Lovis et al. 2017). More familiar data products such as light curves will

continue to be critical as their multiwavelength morphology will be key to informing and validating climate models.

This connection and feedback between observations and theoretical work will be key to the near-term interpretation of exoplanet observations in the context of atmospheric and surface characterization. Synergies between retrievals and GCMs will enable the connection of the existing physical and chemical models to observations in a way that may be able to elucidate parameters that will be informative regarding planetary formation and evolution. To facilitate this, there exists the need for a closer connection between chemistry models and GCM models (e.g., Chen et al. 2019; Drummond et al. 2020). In addition to that, there is a need for generalized condensation schemes (for a broad range of planets from hot rocky planets to cold gaseous planets and for a variety of atmospheric compositions). Connections to and integration with other key modelings, such as modeling of atmospheric escape and the evolution of planets given different formation pathways, will also need to be supported. Observations will drive much of this theoretical work, and both cooler "sub-Neptunes"/"super-Earths" and hot rocky planets that may be characterizable by JWST are key.

While connecting simulations to observations is key, another essential component of exoplanet characterization is the need to be confident in our models through validation practices such as intercomparisons like THAI before applying them to understand terrestrial exoplanet observations. The validation practices will be especially important because modeling of some of the most favorable near-term observational targets will require the addition of novel functionality in a number of areas. The following are just some areas that will likely require model development in order to appropriately model exoplanets that are likely to be near-term observational targets:

- 1. Modeling "sub-Neptunes"/"super-Earths" with extended atmospheres will require deep atmosphere equations, as the primitive equations break down due to the thickness of the atmosphere relative to the planetary radius (Mayne et al. 2019).
- 2. The range of atmospheric compositions that will have to be considered will also expand for planets that are not H_2 rich or Earth like or that do not have any representation in our solar system (Woitke et al. 2021).
- 3. Updated chemistry schemes that capture nonequilibrium or photochemistry effects that are likely relevant for these classes of exoplanets will be required.
- 4. There is a need for an improved understanding of interior mixing to get proper boundary conditions for GCMs.
- 5. There will be a need to be able to run simulations at lower pressures in order to properly treat photochemical hazes and other upper atmosphere processes that may affect observables.
- 6. Robust parameterizations for convection that can deal with nondilute condensibles will be required.

Deserving of their own section (i.e., Section 4.6), clouds and hazes are the elephants in the room for improved understanding of characterizable exoplanets. Observations of planets in and outside our solar system indicate that understanding of clouds and aerosols are required to even have a first-order understanding of a planets' extant state and consequently its evolution. While modeling of clouds and hazes is inherently a complexity-rich endeavor that requires trade-offs due to limits of understanding or computational complexity, there are some key needs that will be required in order to accurately characterize exoplanets in the near term. Understanding the inherent variability of a planet and determining the level at which weather and cloud variability changes the continuum level of observations are important for both interpretation and planning of observations. The coupling of clouds and photochemical hazes to dynamics is also important to determine the impact on transmission, emission and reflection spectra, and phase curves (relevant for effectively all classes of planets, as demonstrated by solar system objects). An additional near-term focus will be the inclusion of coupling in detailed cloud microphysics codes (e.g., Helling code, CARMA, and EddySed) to GCMs as has been done for hot Jupiters (Lines et al. 2018b). The addition of models of increasing complexity such as these will likely require a model hierarchy going between simple models and the coupled cloud microphysical models.

For planets in more extreme temperature regimes, such as hot rocky planets amenable to JWST characterization, there will be a need for significant model updates including updated radiative transfer (RT) schemes and nondilute condensible development. These worlds will also require 1D models to take into account surface chemistry due to potential magma oceans. Finally, additional factors such as gravity waves will require appropriate parameterizations because their impact in the upper atmosphere is significant for planets of the solar system (e.g., Hoshino et al. 2013; Lott & Guez 2013; Gilli et al. 2020) and potentially for hot Jupiters (for example, see Watkins & Cho 2010).

Addressing these questions, we must design our numerical experiments efficiently. To do large sets of simulations, we can adopt statistical approaches to cover as much of the parameter space with as few simulations as possible (e.g., Latin Hypercube; see Sexton et al. 2019). For example, we can use a decision tree of specific well-known biosignature parameter sweeps for each stage of Earth's history. Parameter space can be covered efficiently also by relying on the synergy between EBMs and 3D GCMs following an asynchronous coupling. Namely, a "rough" climate state can be spun up by a resource-cheap EBM and then explored in more detail with a resource-expensive GCM, followed by another spin-up period done with the EBM, and so on.

We believe the same methodology should be considered for future coupled atmosphere–ocean simulations of exoplanets, in which the ocean part requires longer timescales than the atmosphere. We also discussed the untapped computational potential of graphical processing units (GPUs), which are currently underused by the GCM community (e.g., THOR; see Mendonça et al. 2016; Deitrick et al. 2020). Future GCMs should ideally be developed agnostic of the machine architecture (see Adams et al. 2019, for example). Using GPUs and similar hardware optimized for heavy computations would help to run large parameter sweeps in less time.

To summarize, there are a lot of necessary planet types to simulate and a lot of new couplings between the atmosphere and other processes (e.g., atmosphere–ocean) to explore. Future model intercomparisons should focus on relatively more observable atmospheres, keeping a close connection with observational data. We have to be careful in selecting modeling targets: on one hand, it is more interesting to run simulations of exotic (relative to Earth) atmospheres; on the other hand, these atmospheres are notoriously difficult to simulate with Earthtuned codes, leaving very few GCMs being able to join the intercomparison. Looking in a more distant future (the following decade perhaps?), a new generation of GCMs should be developed to be able to simulate such extreme cases as nondilute, fully collapsible, or non-ideal-gas atmospheres.

4. GCM Parameterizations, Limits, and Development Needed

4.1. Sensitivity to Numerical Settings and Initial Conditions

4.1.1. Horizontal Numerical Diffusion

Most GCMs require numerical diffusion or a filter that is applied in addition to the existing terms of the Euler or primitive equations (Lauritzen et al. 2011, Chapter 13). This mechanism typically serves two practical purposes, which are intimately related: providing numerical stability and achieving a kinetic energy spectrum that is consistent with our understanding of turbulent cascades.

In the case of numerical diffusion, diffusivity is generally a tunable parameter. For Earth GCMs, the diffusivity can be tuned to achieve a spectral slope that matches empirically measured values (Nastrom & Gage 1985; Lauritzen et al. 2011). For exoplanets, there is little hope of measuring the kinetic energy spectrum, but we can use the expectation of a -3 power law (Charney 1971) or -5/3 power law (Pope 2000; Cabanes et al. 2020) as guidance.

More specifically, the turbulent cascade causes energy to build up at the grid scale, well above the level at which molecular viscosity would act to convert this energy to heat (see Lauritzen et al. 2011, Figure 13.7). A numerical diffusion term is thus usually included and selected to have a form that preferentially diffuses the fields at the smallest scales in the model by using, for example, iterated Laplacian operators (see, e.g., Spiga et al. 2020, Appendix A.2). However, selecting the strength and form of this term is somewhat of an art, as it will depend on the resolution, time-step size, solver, grid, and numerous other factors (Lauritzen et al. 2011; Thrastarson & Cho 2011). Fortunately, most exoplanet observables are relatively insensitive to the strength of numerical diffusion (Heng et al. 2011a; Deitrick et al. 2020). Nonetheless, the exoplanet GCM community should bear in mind that other properties may be sensitive to ad hoc numerical settings. For instance, differences have been noted between the GCM prediction of Titan superrotation possibly due to numerical diffusion (Newman et al. 2011).

4.1.2. Sponge Layers

One numerical issue deserves further attention: the need for so-called "sponge layers," that is, enhanced diffusion or drag near the model top and/or bottom. This need arises because GCMs typically use reflecting boundary conditions, allowing waves (usually gravity waves) to be reflected back into the model domain. These reflected waves are unphysical and can amplify and trigger numerical instabilities (Lauritzen et al. 2011). Thus, an additional drag mechanism is often used to eliminate these reflections. Various types of sponge layer exist, for example, Rayleigh friction, which directly damps wind speeds toward zero or another value such as the zonal mean (see, for example, Mayne et al. 2014b; Mendonça et al. 2018). This type of sponge is easy to implement but is nonconservative (for instance, terrestrial studies by Shaw & Shepherd 2007 show that sponge layers adversely impact the angular momentum balance, thus the simulated circulations). It is instructive to note that some GCM simulations of solar system gas giants do not employ a sponge layer so as to avoid altering the angular momentum balance of the atmosphere (Schneider & Liu 2009; Liu & Schneider 2010; Spiga et al. 2020). Another commonly used sponge layer, which is conservative in finite-volume formulations, reduces the order of the numerical diffusion, from (for example) fourth order to second order (Lauritzen et al. 2011). In either case, it is not always clear how to tune the strength and size of the sponge layer, which needs to damp waves without strongly affecting the general circulation or inducing additional reflections. While sponge layers have been carefully calibrated for Earth simulations, the effects of sponge layers and reflected waves arguably deserve more attention in exoplanet atmospheres. Indeed, the exact settings required for these various damping mechanisms are currently unknown, as there is little constraint from observations, although in cases physically motivated (e.g., capturing dissipation from subgrid eddies or emulating the propagation of waves into space) their main use is for numerical stability (see Heng et al. 2011b for an example of the dissipation and maximum wind speed).

4.1.3. Initial Conditions

There has been some debate in the literature on the sensitivity of hot-Jupiter simulations to initial conditions (Thrastarson & Cho 2010; Liu & Showman 2013). Other recent work has hinted at the possibility that zonal wind speeds on these planets may be sensitive to the initial temperature–pressure profile used in the deep atmosphere (Sainsbury-Martinez et al. 2019). More investigation should be done on initial conditions in exoplanet GCMs, although it is a challenge to explore many possibilities with such computationally expensive models.

4.1.4. Conservation Properties

The atmospheres of exoplanets present new territories in which physical processes may be unfamiliar and poorly constrained, compared to Earth and other solar system bodies. Unlike bodies in our solar system, for exoplanets we have little, if any, spatial information on the atmospheric structure. Thus in modeling these atmospheres we must utilize any and all available criteria to ensure physical realism.

The dynamical cores of GCMs are formulated using conservation laws (e.g., the Euler equations). As such, the global conservation of properties such as mass, energy, and angular momentum provides a diagnostic of the model's performance and accuracy. Thuburn (2008) provides some guidance on which properties may be conserved and the desirable degree of conservation. We reiterate a few of those concepts here but more details on the dynamical cores will be given in Section 4.2.

First, as pointed out in Thuburn (2008), while the continuous forms of the equations of fluid dynamics can be formulated to conserve all physical properties, the discrete forms of the equations do not. Choices must be made regarding which properties to conserve (to numerical precision). One example of this is the thermodynamic equation (i.e., the first law of thermodynamics), which can be written in terms of different variables, such as potential temperature, pressure, internal or total energy, etc. Many GCMs use potential temperature, which is convenient for modeling convective processes. This leads to a conservation law for entropy, whereas sometimes a conservation law for energy (total or internal) may be preferred (Satoh 2002). A similar choice must be made in the momentum equations, as these may be written in terms of linear momenta, angular momenta, vorticity, etc.

Conservation of mass is particularly important, as noted by Thuburn (2008), because it affects all other conservation laws, and should be robust in the absence of significant sources and sinks (e.g., escape to space or volatile freezeout). In other words, errors in mass conservation will lead to a cascade of errors elsewhere.

As we develop GCMs further and explore novel territory, conservation also provides a critical way to identify coding errors. In his talk, Russell Deitrick briefly discussed using mass and angular momentum conservation to identify bugs in the THOR GCM. Finite-volume models (such as THOR) should conserve properties naturally to roughly machine precision because the equations are discretized in flux form—fluxes flow across boundaries such that control volumes on either side experience the exact same flux. Model discretized in other ways (e.g., spectral models) may ensure conservation by use of "fixers" (see Lauritzen et al. 2011, Chapter 13).

4.1.5. Grid Choice

Traditionally, GCMs have used a latitude–longitude (lat-lon) spherical grid, which is easy to construct and has operators that are well known and intuitive. It does, however, suffer from singularities and resolution clustering due to the convergence of meridional lines at the poles (Staniforth & Thuburn 2012). Many models have solved this issue using a combination of semi-implicit time integration and numerical filters, for example, the UM.

Another solution is to use an alternative horizontal grid structure. A comprehensive review of grid types, and their advantages and disadvantages, is provided in Staniforth & Thuburn (2012). The most commonly used of these seem to be the cubed sphere, used in versions of the FMS, for example, Lin (2004), and the icosahedral grid, used in NICAM (Tomita & Satoh 2004), THOR (Mendonça et al. 2016), and DYNAMICO (Dubos et al. 2015). These quasi-uniform grids succeed in making the resolution more uniform across the sphere, avoiding numerical complications at polar regions in the lat-lon grid. These grids also scale very well with a high number of processors, which is usually not the case for the latlon grid (Staniforth & Thuburn 2012). However, these grids are a true challenge to work with-the divergence, gradient, and curl operators must be written using Gaussian integrals on the icosahedral grid, for example (Tomita & Satoh 2004). Further, they are not completely uniform and thus still admit the possibility of grid imprinting, wherein errors build up to a level that makes the underlying grid visible to the eye (Staniforth & Thuburn 2012). Also, the core utilization of icosahedral grid is far below the one of the lat-lon grid. Unfortunately, there is no known "perfect" grid, so an understanding of the shortcomings of a particular grid is essential, as is a comparison between models utilizing different grids.

A further word of caution is warranted here: some models, as in Dobbs-Dixon & Lin (2008), have avoided numerical issues with polar regions by omitting them entirely. While some features of the resulting simulations may be qualitatively reasonable, it is likely that the polar regions are particularly crucial for the circulation of tidally locked exoplanets.

4.2. The Limits of Dynamical Cores for Exoplanets

One of the goals of atmospheric modeling for exoplanets is, obviously, to unveil and to disentangle the physical processes underlying the observed properties. Another goal relates directly to the science of modeling itself: using hydrodynamical solvers (dynamical cores) and subgrid-scale parameterizations in the extreme conditions of exoplanetary atmospheres is interesting because it could illustrate the limitations of dynamical cores in a two-fold perspective:

- 1. Exoplanets allow us to explore from a fresh perspective known limitations of atmospheric modeling encountered in Earth and solar system planet applications (Section 4.2.1).
- 2. Exoplanets can be very exotic (when considered from a solar-system-centered point of view); therefore, new limitations arise when applying atmospheric numerical models to these environments (Section 4.2.2).

Before delving into a description of those challenges and limitations, it is important to note that, despite these challenges, e.g., studies of hot Jupiters using GCMs have provided excellent insight, including an almost complete picture of the acceleration of the zonal flow (e.g., Showman & Polvani 2011; Debras et al. 2019, 2020; Hammond et al. 2020), departures from chemical equilibrium caused by 3D dynamical mixing (e.g., Drummond et al. 2020), and potential trends and characteristics of clouds (e.g., Lee et al. 2016; Lines et al. 2018b; Parmentier et al. 2020). Hot Jupiters have been targeted as the main exoplanets to which GCMs have been applied, due mainly to them being the most observationally constrained cases as far as exoplanets are concerned.

4.2.1. Known Limitations Considered with a Fresh Perspective

Dissipation and accuracy—When GCMs are used to model more "extreme" planets, such as hot Jupiters, changes in the physical conditions can lead to reductions in the stability and potential accuracy of the simulation results. As discussed, GCMs rely on several forms of dissipation in the model (Jablonowski & Williamson 2011) to control subgrid "noise," which can lead to model instability. These can take several forms, from a diffusion of the winds themselves, "filtering" over polar regions in lat-lon grid GCMs and so-called "sponge" layers (see Section 4.1.2, paragraph on sponge layers)

Rayleigh drag and closing the angular momentum budget— The question of the conservation of axial angular momentum is paramount in atmospheric modeling, as is illustrated for instance in studies of slow-rotating bodies and gas giants in the solar system (Lebonnois et al. 2012; Spiga et al. 2020, their appendix). Dynamical cores are not explicitly formulated to conserve axial angular momentum, and this can cause spurious variations of modeled angular momentum that can range from negligible to major, as was evidenced, e.g., in the case of exoplanet modeling by Polichtchouk et al. (2014). This question of angular momentum conservation is all the more critical in planets without a solid surface: a simple Rayleigh drag on horizontal winds is used as a bottom boundary condition in GCM studies of Jupiter and Saturn to emulate the closing of the angular momentum budget in simulated jets by a

putative magnetic drag at depth (Liu & Schneider 2010; Young et al. 2019; Spiga et al. 2020). In the simulations of hot Jupiters, too, Rayleigh drag, used as a simple parameterization of surface drag on horizontal winds, has been used to capture the impact of magnetic drag in the deep atmosphere of hot Jupiters (Perna et al. 2010). However, in a similar fashion as the above-mentioned dissipation, its main use is for stability as by dragging the deep atmosphere to immobility where the radiative timescale is long, or indeed infinite (Iro et al. 2005), one can remove dependency of the simulated results on the initial conditions (see Mayne et al. 2014b; Amundsen et al. 2016; Tremblin et al. 2017; Sainsbury-Martinez et al. 2019 for various discussions on this issue). Early simulations with the MITGCM demonstrated a loss of global axial angular momentum without this inner boundary drag (Cho et al. 2015), and similar effects have been found for both UM and THOR. However, often the angular momentum conservation may vary with the spatial and temporal resolution adopted for model simulations; this opens the possibility of obtaining negligible changes in axial angular momentum with adjustment to the spatial and temporal resolution of the particular setup. The cause of the angular momentum conservation issue in dynamical cores is still not clearly understood.

Thermodynamics-In most of the existing GCMs for planetary atmospheres, molecular weight gradients, heat capacity, gravity, etc., are not taken into account. Those quantities are therefore assumed constant throughout the whole atmosphere and throughout time. This assumption can have several effects: when the thickness of the atmosphere becomes large with respect to the radius (such as for Titan or mini Neptunes), the mass of a given atmospheric cell should change through buoyancy, due to the change of gravity. A constant or variable value of the heat capacity at a constant pressure C_n would directly impact the stability profile of the atmosphere. Such effects play on atmospheric dynamics and therefore on the equilibrium between the different terms of the atmospheric equations, but are generally assumed to be second-order effects (except when the variations are really strong). Taking into account this variability into GCMs would require subsequent development and time, and this endeavor would benefit both solar system planets and exoplanets. Preliminary works on how to take into account variations of C_p with the temperature have already been presented in Lebonnois et al. (2010) and Mendonca & Read (2016).

4.2.2. New Limitations, Specific to Exoplanets

Shocks—For some simulations the flow speed can approach, or exceed, a Mach number of 1, leading to some authors questioning whether shock-capturing solutions to the continuity equation are required (Li & Goodman 2010; Fromang et al. 2016). However, as shown by Fromang et al. (2016), shocks play a minimal role in atmospheres dominated by a large-scale superrotating jet. As is understood for the solar system's gas giants, flows of conductive material in the presence of a background magnetic field can lead to drag (as mentioned earlier) and heating through "ohmic dissipation" (see, for example, Ginzburg & Sari 2016). In hot Jupiters, the outer layers can become ionized, leading to magnetic drag, and the deeper layers potentially experience significant enough ohmic heating to alter the planetary radius. To date, the only simulations consistently capturing these impacts have been those of Rogers & Komacek (2014) and Rogers & Showman (2014), which revealed

that ohmic heating is unlikely to be significant enough, for reasonable magnetic fields. Magnetic drag, aside from the work of Rogers & Komacek (2014) and Rogers & Showman (2014), has otherwise been captured through parameterized drag schemes (Perna et al. 2010).

Substellar objects-As more and more planets have been detected and other observable populations identified, either through discovery or improvements in instrumentation, the use of GCMs for gas-giant extrasolar objects has widened. Brown dwarfs, substellar objects that form similarly to stars, share parameter space with gas-giant planets in terms of bulk compositions (to some extent) and radii, leading to similarities in atmospheric circulations in the two kinds of objects (Showman et al. 2019). Additionally, due to high levels (relative to Jovian planets) of interior convection, these objects are self-luminous, and high-signal to noise data is available (Buenzli et al. 2015). GCMs have been applied to these objects exploring their flows and additionally the occurrence of clouds (e.g., Zhang & Showman 2014; Tan & Showman 2021). The same studies can be applied to young gas-giant planets, with high interior convection (e.g., directly imaged planets). The main challenges are in handling the strong interior fluxes from the convection and the extremely short rotation periods. Work is beginning on coupling models of the convective interior of gas-giant planets to atmospheric models to better capture the interaction between these two regimes. Irradiated brown dwarfs, with a partner star from either the main sequence or white dwarf (Casewell et al. 2018), have also recently been studied using an adapted GCM (Lee et al. 2020). Through studying this collection of gas-giant objects, from young selfluminous Jovian exoplanets to older short and long-period Jovian planets, and isolated or heavily irradiated brown dwarfs, a complete continuum of atmospheric regimes could be unraveled.

Adaptations related to exotic thermodynamics and chemistry —Observations of hot Jupiters have also begun to demarcate this subclass itself into further categories. In particular, ultrahot Jupiters (with temperatures in excess of ~ 2500 K) provide some real advantages while presenting new challenges. Although the relatively high temperatures result in the assumption of chemical equilibrium holding over most of the observable portion of the atmosphere, effects of the high temperature and photon fluxes, such as thermal and photodissociation, and the resulting H⁻ opacity must be included (Baxter et al. 2020). Most significantly, these objects span a temperature range in which hydrogen is present in both molecular and atomic forms (Bell & Cowan 2018; Tan & Komacek 2019). The variations this causes in the specific heat capacity are large enough to mean the standard assumption of a single value through the atmosphere, made within GCMs, may become problematic. The resolution of this issue requires a significant reworking of the dynamical cores developed under the assumption of constant heat capacity.

Specific challenges for Mini Neptunes—The drive in instrumentation is pushing toward the detection and characterization of smaller radii and longer orbital period planets, ultimately in the search for potentially habitable planets (the focus of this workshop). However, the next set of observational facilities and instruments will likely provide access to the subclass of planets discussed previously, termed mini Neptunes or super-Earths. The existing challenges listed in Section 4.2.1 clearly apply to those objects. Nevertheless, for these planets,

initial work has shown that the standard primitive equations of motion often employed within a GCM may not be valid (Mayne et al. 2019), and/or elapsed simulation times must be significantly extended (Wang & Wordsworth 2020). Additionally, as temperatures cool, the role of photochemistry and condensation may become even more important, but for a range of species.

As highlighted by Leconte et al. (2017), a background gas lighter than the condensible gas (for example H_2O and H_2) can induce a mean molecular weight gradient that inhibits convection in the atmosphere. This process is stronger on giant planets such as mini Neptunes but could be observed on smaller rocky planets. Therefore, it may be interesting to explore this phenomenon with 3D simulations.

4.3. Parameterization of Convection in Exoplanet GCMs, Differences and Limitations

4.3.1. General Considerations

Convection, and moist convection especially, is an important driver of heat redistribution in planetary atmospheres. By forming clouds and depending on the boundary layer processes, moist convection is also a key part of complex feedback mechanisms in the climate system (e.g., Arakawa 2004). To accurately resolve convective plumes, a numerical climate model has to have a sufficiently high spatial resolution, making it extremely computationally expensive and thus infeasible for long simulations or multiplanet studies. Thus, all modern exoplanet GCMs rely on parameterizations to emulate the overall effect of subgrid-scale convective processes on large-scale atmospheric fields. These parameterizations always include a number of quasi-empirical parameters, usually inherited from Earth climate models or validated against observations and convection-resolving simulations on Earth, raising the question of their applicability to extraterrestrial atmospheres.

For Earth's atmosphere, an assumption of a dilute condensible is usually a good approximation (Pierrehumbert 2010). This is not the case for other planetary atmospheres in the solar system and beyond: the main condensible species can comprise a substantial portion of the atmosphere or have thermodynamic properties such that the convective mass-flux (Ooyama 1971) is sufficient to affect the large-scale dynamics, like on Pluto (Bertrand et al. 2018). In such a scheme, the depth of the convection is constrained by the distance the air, rising in convective updrafts, penetrates above its level of neutral buoyancy, and ceases to rise. To simulate these effects correctly, the LMDG is equipped with a convection parameterization accounting for nontrace condensible species (Pierrehumbert & Ding 2016). It is applicable to a wide range of atmospheric conditions and is described in Leconte et al. (2013b).

Whatever the convection parameterization is based on—the adjustment to reference profiles, subgrid-scale mass-flux, or other principles—it has to be validated against observations and convection-resolving simulations. In the absence of in situ observations for exoplanets, the next best option is to use high-resolution convection-resolving and cloud-resolving models (CRMs), which simulate convective processes explicitly. Targeted limited-area CRM simulations can be used to benchmark and improve convection parameterizations. For instance, Abbot (2014) has compared CRM simulations to

GCM simulations in the case of a snowball Earth and found that they provide consistent results. This helped to confirm the hypothesis that clouds could provide a large warming on a snowball Earth and potentially lead to the deglaciation of the planet. Two talks at the THAI workshop presented work paving the way in this direction. Denis Sergeev demonstrated substantial differences between cloud profiles in a global coarse-resolution GCM experiment and a limited-area CRM experiment, conducted using the UK Met Office Unified Model (Appendix A.1.4) for the THAI Hab1 & Hab2 setups. Differences in convective cloud cover appear to be model and planet dependent because the opposite picture has been found by Maxence Lefèvre, who compared LMD-G GCM (Appendix A.1.2) to the (Weather Research and Forecasting) WRF model (see appendix in Skamarock & Klemp 2008) in a CRM mode for a case of convection on Proxima Centauri b. Further work will hopefully build on Sergeev's and Lefèvre's CRM simulations to explore convective processes in other atmospheric and planetary regimes, informing atmospheric modelers of parameterization biases and caveats.

4.3.2. Transitioning from a Mass-flux Scheme and Convective Adjustment toward Fully Resolving the Convection: Challenges and Potential Science Returns

It was a general consensus among the participants that a flexible convection parameterization based on the mass-flux approach is the best option for coarse-resolution 3D GCMs, while the adjustment scheme is usually too crude to represent convection. A shift toward fully resolved global convection simulations is not going to happen quickly, but limited-area CRMs should be used more actively in the exoplanet atmospheric modeling. As outlined in Section 4.3, one of the main applications of CRMs is to retune existing convection parameterizations for different extraterrestrial atmospheres. Such experiments are routinely performed for Earth weather and climate prediction models (Rio et al. 2010) and for Mars as well (Colaïtis et al. 2013), so the exoplanet GCM community should work closely with meteorologists and Earth model developers to benefit from their invaluable expertise. In practical terms, an important and already feasible project is building an archive of convection-resolving simulations of H₂, N₂, CO₂-dominated atmospheres, which then can serve as a standard benchmark suite for coarse-grid global models. This project can then evolve into an exoplanet CRM model intercomparison project and find its rightful niche under the CUISINES umbrella (Section 2.2.3). With a wide grid of CRM models at hand, certain aspects of convective processes can then become more tractable, such as whether the structure and dynamics of convective plumes and precipitation anvils in non-Earth planetary atmospheres might change. How might they be influenced by plume size, convective overshoot beyond the level of neutral buoyancy, and entrainment and detrainment as timescales of convection change when the composition of the atmosphere or stellar/planetary parameters (such as stellar spectrum and planetary gravity) are changed?

In addition, Earth science expertise is valuable for the development of generalized convection schemes from scratch. In this case, code developers should strive to make them flexible, modular, and portable so that it will be relatively easy to swap one convection parameterization in the GCM for another. The fact that most convection schemes usually operate column-wise without communicating with neighboring columns in a 3D GCM makes the issue of portability easier to tackle.

4.4. Planetary Surface Parameterizations for Exoplanets and Their Impact on the Climate

4.4.1. Land

There are many ways in which a continental surface can affect a planet's climate, including (but not limited to) surface albedo, topography, thermal inertia, surface roughness, etc. Depending on the nature of the land surface, these parameters could change significantly and thus alter the planet's climate (Madden & Kaltenegger 2020).

The most extreme configuration in which continental surfaces play a major role is "land planets." Land planets, sometimes also known as dune planets, are desert rocky planets with limited surface water (Abe et al. 2011). It is thought that this type of planet is one of the most probable (along with water-rich ocean planets) around M stars, as a result of formation and escape processes (Tian & Ida 2015). These types of planets have already been studied with 3D GCM simulations (Abe et al. 2011; Leconte et al. 2013a; Menou 2013; Yang et al. 2014; Kodama et al. 2019; Way & Del Genio 2020) and specifically applied to the TRAPPIST-1 planets (Wolf et al. 2017; Turbet et al. 2018; Rushby et al. 2020). Rushby et al. (2020) recently provided a detailed analysis of how surface type/composition may affect the climates of TRAPPIST-1 assuming they are land planets. This work was also described in the presentation given by Aomawa Shields.

While the study of continental surfaces of Earth and other planets of the solar system (in particular Mars, characterized by its hypercontinental climate) is today our primary source of information on this matter, characterizing the climate of the planets of the TRAPPIST-1 system and other nearby planets (e.g., Proxima b) may provide us with crucial data on how continental surfaces are operating on alien worlds.

4.4.2. Ocean

Ocean modeling is often overlooked by the exoplanet community, largely due to the large computational expense associate with spinning up dynamic ocean models, coupled with the challenges of observing an ocean on another planet (e.g., Robinson et al. 2010). Future exoclimate simulations of terrestrial worlds benefit from the use of a dynamic ocean component (Way et al. 2018; Yang et al. 2019b) coupled with a dynamic sea ice model. It has been shown that sea ice drift can alter the habitable zone limits in various cases (Hu & Yang 2014; Way et al. 2017, 2018; Del Genio et al. 2019). Near the inner edge of the habitable zone, Leconte (2018), Yang et al. (2019b), and Salazar et al. (2020) have shown that ocean heat transport is not always necessarily critical, especially when continents are present. Warmer planets $(T_s > 300 \text{ K})$ tend to have more homogeneous surface temperatures and thus ocean currents may not cause a meaningful net change in ocean-atmosphere heat exchanges. Yang et al. (2019b, p. 29) show this to be the case and further state that "...ocean dynamics have almost no effect on the observational thermal phase curves of planets near the inner edge of the habitable zone. These results suggest that future studies of the inner edge may devote computational resources to atmosphere-only processes such as clouds and radiation." However, Yang et al. (2019b) also argue that ocean heat

transport is critical for the climate and observables for "middle habitable zone" planets in M-dwarf systems. Still further, Way et al. (2018) demonstrated that planets with modern Earth-like land-sea masks show marked differences in mean surface temperature for fast rotators (spin less than eight Earth sidereal days) versus slow rotators (see Way et al. 2018; Figure 2) in their inner edge of the habitable zone studies.

In addition, ocean composition-specifically, ocean salinity -may affect the fraction of habitable surface area and phase curves of middle and outer habitable zone worlds (Cullum et al. 2016; Del Genio et al. 2018; Olson et al. 2020). Salinity (dissolved salt content) is a first-order control on the density of seawater, and it further modulates the relationship between temperature and density. Salinity thus influences ocean stratification, circulation, and heat transport. At the same time, salinity depresses the freezing point of seawater, potentially limiting the formation of sea ice in salty oceans with consequences for surface albedo. In sum, saltier oceans tend to result in warmer climates. Models that ignore ocean dynamics cannot currently simulate salinity impacts on OHT but may include freezing point depression. However, the relative contribution of heat transport versus freezing point depression to climate warming, and how the balance of these effects may differ under different climate states, is not well understood. It is thus unknown when/if simple hacks such as adjusting the freezing point of seawater in a model without a dynamic ocean is a reasonable strategy for simulating the climates of exoplanets with unknown ocean salinity or whether the likelihood that exo-oceans differ from Earth's ocean with respect to salinity requires the inclusion of a dynamic ocean.

To facilitate future studies, the exoplanet modeling community should consider working more closely with oceanographers. For example, there is a large parameter space of ocean tidal dissipation to be explored that affects planetary rotation rates over time (e.g., Green et al. 2019). As mentioned above, rotation rate has been demonstrated to affect climate. It must also be stressed that current GCMs used for exoplanetary studies have serious shortcomings in some cases. First, the putative thermodynamic oceans (also called q-flux (Miller et al. 1983; Russell et al. 1985) as a heat source "q," whose values are generally specified by a control run, is prescribed to represent seasonal deep water exchange and horizontal ocean heat transport) used in exoplanet GCMs have generally used zero horizontal heat transport or highly simplified parameterizations (e.g., Edson et al. 2012; Godolt et al. 2015; Kilic et al. 2017). In addition, current GCM dynamic ocean models are presently highly parameterized for modern-day Earth because they are the children of Earth parent GCMs. For this reason it is important to engage more closely with the oceanography community to better parameterize the current suite of dynamic oceans used in exoplanetary GCMs.

For ocean planets that have a low density, the ocean depth can reach tens or even hundreds of kilometers. At the bottom of the ocean, ice under high pressure may form. For the deep ocean, the equation of state for seawater is required to be changed. Moreover, the ocean-bottom ice can influence the friction and the exchange of heat and materials between the ocean and the solid planet. Key questions may be answered using ocean GCMs: How deep is ocean circulation (including both wind driven and thermal driven), and how does ocean circulation influence the concentrations of CO_2 and other greenhouse gases in the atmosphere (Checlair et al. 2019)? Besides seawater oceans, another type that needs to be investigated are magma oceans. The lowest temperature of a magma ocean is about 1600 K. The density, viscosity, and diffusivity of the magma ocean are quite different from that of Earth's ocean. However, they may still of the same order. So, in this respect an Earth ocean GCM may be easily modified to simulate the circulation of a magma ocean. But, a key process for the magma ocean is silicate (or other materials) precipitation in the ocean, which acts like vertical convection and can significantly influence the heat and mass transports in the ocean.

4.5. Middle and Upper Atmosphere Processes

Humans spend nearly their entire lives in Earth's troposphere, handling day-to-day local weather and coping with climate change. Analogous stratospheric regions, and those above, constitute our best opportunities to characterize an exoplanet's atmosphere and will likely, and should, be a primary focus in GCM development. The multitude of planetary GCMs that have been adapted for exoplanets have seen limited efforts incorporating middle atmosphere effects, especially coupling transport processes from other regions. Convection on Earth can lead to the production of high-altitude clouds (and hazes) and being a source of atmospheric gravity waves. This represents a prime example of troposphericstratospheric coupling where momentum is transferred from the lower to the upper atmosphere. While there is work needed on features and processes that more directly influence the surface of exoplanets, further understanding and development of middle (and upper) atmospheric modeling in GCMs offer the greatest opportunity for scientific advancement in our interpretation of exoplanet observations from the next generation of telescopes.

4.5.1. Nonequilibrium or Nonconservative Radiative and Dynamical Effects

Gravity waves-The challenge of current exoplanet GCMs is to overcome the expense of running simulations with the necessary horizontal and vertical resolution over a range of pressures that adequately resolves processes operating over a variety of spatial and temporal timescales. But if our focus is data driven, we ought to look at the processes important in Earth's (and other worlds') middle atmospheres. Earth, Venus, and Titan are all terrestrial worlds with significant superrotation in their middle atmospheres. Venus' slow (and counter) rotation makes it a hallmark case study for tidally locked exoplanets with substantial atmospheres. It has superrotation in the equator that is likely driven by the Gierasch-Rossow-Williams mechanism (Gierasch 1975; Rossow & Williams 1979), where planetary waves from high latitudes can transport angular momentum toward the equator and spin up superrotating jets. Titan too has been observed to have significant variability in winds at different altitudes spanning from the stratosphere to the lower thermosphere, and it too is a slow rotator at roughly 16 days. Earth has an alternating stratospheric jet oscillation, known as the quasi-biennial oscillation (QBO), which is the product of a complex interaction from a broad spectrum of waves. Stratospheric oscillations are also found to occur in giant planets of the solar system (Fouchet et al. 2008) and are a recent focus for climate modeling (Cosentino et al. 2017; Bardet et al. 2021). The point is that

their upper atmospheric dynamics are driven by waves not easily resolved and their effects are mostly missing from current exoplanet models while potentially having strong observational effects.

Small-scale or high-frequency gravity waves have a large role in the upper atmospheric dynamics of terrestrial-size planets. Not only are they an important source of momentum to drive the OBO, they also affect midlatitude jet streams, the semiannual oscillation, and even the Brewer-Dobson circulation (Butchart 2014). They are an efficient means of transporting energy across latitudes and altitudes and effectively redistribute energy, either mechanical or thermal, away from its source to other areas until equilibrium or relaxed/ balanced states are reached. Gravity waves try to keep the upper atmosphere of Earth in dynamical and radiative equilibrium by dispersing energy spatially over time. Gravity wave activity is also confirmed in Venus' and Mars's middle/ upper atmosphere by several measurements and claimed to produce the observed variability in density, temperature, and cloud structure (e.g., Creasey et al. 2006; Garcia et al. 2009; Altieri et al. 2012). Linear wave theory has allowed parameterizations of the effects from gravity waves and their breaking action in Earth-based GCMs for some time. The typical approach is to assume some characteristics of the properties of the waves, amplitude or momentum flux, wavelength, phase speed, etc. that are inputs into the parameterization that is applied depending on the modeled local atmospheric environment, with a focus on horizontal and vertical wind shear and temperature gradients. Nevertheless, given the lack of systematic observations of gravity waves and the uncertainty of the source (for instance, on Mars and Venus), which are necessary to constrain model parameters, our experience with different GCM configurations let us conclude that the total zonal wind (i.e., averaged for all local times) value is very sensitive to many GCM quirks. Zonal wind in the middle/upper atmosphere can be either positive or negative, producing different circulation regimes.

Non-LTE effect in the upper atmosphere—The upper atmospheres of terrestrial-like planets in our solar system are similar in terms of physical processes, in spite of important differences in temperature, density, and composition (Gladstone et al. 2002). A basic property of these upper layers is the low gas density that is also responsible for situations of the breakdown of LTE, specific for each molecular species and each vibrational transition. These non-LTE effects result in populations of molecular energy states not dictated by Boltzmann statistics at the local kinetic temperature and occur when molecular collisions are so infrequent that other processes (e.g., radiative transfer) become important for the determination of those states' number population (Lopez-Puertas & Taylor 2001). In terrestrial planets, and for the main molecules and infrared emissions, those layers usually correspond to their mesosphere and thermosphere. At pressure layers above about 10^{-5} mbar, solar EUV heating and thermal conduction are the main processes controlling the energy balance, while in the mesosphere (on terrestrial planets between 1 and 10^{-5} mbar, approximately), absorption and emissions by atmospheric molecules with active rovibrational bands in the IR usually play a crucial role on the thermal structure (Gladstone et al. 2002).

These non-LTE processes have to be considered when interpreting strongly irradiating exoplanets. CO_2 and CO

non-LTE fluorescence is common in telluric atmospheres, but CO emission has also been detected in Neptune (Fletcher et al. 2010). Furthermore, non-LTE radiative transfer modeling helped to explain unexpected observed features around 3.3 um on the hot-Jupiter HD 189733b from ground measurements, reported to be CH₄ non-LTE emission (Swain et al. 2010; Waldmann et al. 2012). Future detection by JWST, LUVOIR, together with ground-based measurements of the upper atmosphere of hot Jupiters by IR spectrographs (CRIRES/VLT, METIS/E-LTE) will make it possible to test composition and temperature models of warm and hot Jupiters. However, it is still challenging for terrestrial exoplanets.

Due to its expected significant effect on exoplanet atmospheric characterization, the improvement of the mid- and upper atmosphere processes in exoplanet atmospheric models should therefore be a priority in the era of JWST and ELTs.

4.5.2. Photochemistry in 3D Atmospheres

The transport of photochemically produced gaseous species and hazes could have a significant impact on the characterization of exoplanet atmospheres (Carone et al. 2018). Different circulation regimes can result in different global distributions of important atmospheric species such as ozone (Yates et al. 2020; Chen et al. 2019). The community should first think about what kind of composition is the most interesting and imperative for near-term observations (e.g., exo-Venuses). Very large uncertainties remain for many deposition fluxes. For instance, CO and relatively minor tracers like Cl have an important catalytic activity for both Venus and Mars but are not accurately constrained. Along a similar vein, the surface emission fluxes of various biogenic compounds such as dymethylsulfide (DMS) are unconstrained, but different assumptions can dramatically affect their resultant global distributions (Chen et al. 2018).

Exoplanet observations of many regimes show that clouds and hazes significantly affect planetary spectra. Current GCMs provide the spatial mapping of water clouds, which can have strong effects on transmission spectra and thermal phase curves (Wolf et al. 2019). However, the majority of GCMs do not include a self-consistent treatment of photochemical haze. As an integral part of climate modeling, aerosols need to be included—either from the ground up (production rates from chemical networks) or decoupled (aerosols and photochemical hazes would be separated). For instance, in modeling Titan (and Titan-like exoplanets; Lora et al. 2018), the production rate is fixed to reproduce observations, and then the photochemistry is separated. For exoplanets, this would require the use of very detailed models to capture monomer formation selfconsistently, which will be used in a simple photochemical model favoring the approach of a lower-resolution model but with a higher-complexity component. As a follow-up to Chen et al. (2019), one possibility is through adapting CARMA (Larson et al. 2015), a state-of-the-art microphysical model that can be used here to simulate the evolution of hazes. Note that CARMA is already coupled to ExoCAM with a nominal fractal aggregate haze model (Wolf & Toon 2010), with funded plans to use it for studying hazy iterations of the habitable zone planet TOI-700 d. Haze production rates will be sourced from offline 1D Atmos calculations (e.g., Arney et al. 2017). Lastly, the 3D temperature structure of a planet could also be important for the chemistry itself (exo-/endothermal reactions), even in the absence of photochemistry.

It has to be noted that for exoplanet photochemistry, the use of precalculated photolysis rate tables is much too specific. A rate table of reasonable size is unlikely to be generic. For an atmosphere in which we do not know the profile of the species, we cannot build a coherent table. It is necessary to go through an online calculation of the photolysis rates that leads to a reconsideration of the radiative transfer within the GCM. Because most GCMs use the correlated-k method, it cannot be used for photolysis calculations. In short, it is necessary to calculate the photolysis online. However, simulating the photochemistry and chemistry with 3D models is computationally very expensive. It may require prior work to reduce the number of gaseous families, which would depend on the bulk composition, temperature, and instellation. Such an approach has been started by Olivia Venot's group but it is uncertain how 3D transport will affect this optimization, which is performed in 1D.

Another caveat is that the majority of terrestrial 3D chemical models are restricted to present-day Earth compositions. This is due to the fact that these models largely inherited components from their model supersets originally developed for Earthbased research. For instance, Chen et al. (2019) adapted the National Center for Atmospheric Research model (Marsh et al. 2013) by deploying subroutines from ExoCAM with the Whole Atmosphere Community Climate Model. Thus, another goal is to extend 3D photochemistry models to nonoxygenated reducing and weakly oxidized (H2-, N2- and CO2-rich) atmospheres. Such anoxic conditions dominate the atmospheric evolution histories of Earth, Mars, Venus, and Titan. This suggests that anoxic atmospheres are the "default" state of a planet's eventual fate in the absence of biological activity. As shown by previous 1D work (Lincowski et al. 2018), assessing non-Earth-similar atmospheres is important to gauge the detectability of photochemical byproducts on the myriad of potential rocky exoplanet compositions.

While out of the scope of this report, it is important to mention that star-planet interaction is fundamental to understand a range of key processes (stellar-sourced charged particles, EUV heating, photodissociation, and photoionization, etc) that could shape the upper layers of rocky exoplanet atmospheres. Collaboration with stellar physicists and observers will be crucial.

4.6. Aerosols in Exoplanet GCMs

4.6.1. Condensible Gases in GCM Simulation for Exoplanets

Characterization of nonwater condensibles is extremely important for understanding both the atmosphere and surface processes of other worlds.

In the low-temperature range, gases such as CO_2 , H_2S , and SO_2 can condense (Fray & Schmitt 2009) for planets with hydrogen-dominated atmospheres and volcanic activity, while CH_4 , NH_3 , and N_2 are expected or found for worlds like Venus, Titan, Pluto, and other solar system moons. This condensation can have large consequences for the planet's atmosphere by removing greenhouse gases, forming clouds, and modifying surface albedo. For instance, Turbet et al. (2017b) showed that CO_2 condensation can strongly reduce the deglaciation of terrestrial planets as CO_2 condensation leads to the accumulation of surface CO_2 ice that can get permanently trapped under water ice. In the high-temperature range, a variety of condensibles would potentially be observable by JWST or

future ELTs for highly irradiated exoplanets, but data on properties (e.g., microphysical properties) of these condensible species are sorely lacking.

Spectral information would be needed from laboratory experiments and missions regarding optical properties of exotic clouds and albedo properties for nonwater condensibles to improve model response to a broad variety of scenarios.

In addition to acquiring new data, model developments are needed within GCMs in order to include condensible species other than water and to precipitate condensibles with appropriate albedo and grain-size properties. In this area, the LMD-G GCM already has extensive capabilities for CO₂ condensation on Mars (e.g., Forget et al. 1998), early Mars (e.g., Forget et al. 2013), and exoplanets (e.g., Wordsworth et al. 2011; Turbet et al. 2017b); N₂ condensation on early Titan (e.g., Charnay et al. 2014); and N₂, CH₄ and CO condensation on Pluto (e.g., Forget et al. 2017).

Overall, much more data are needed to make significant progress on the question of condensible species in exoplanet's atmospheres and surfaces (in particular, for high-temperature condensibles), along with potentially complicated and timeconsuming model development. Initial work coupling various schemes with multiple condensate species has been done for hot Jupiters (e.g., Lee et al. 2016; Lines et al. 2018a, 2018b, 2019).

4.6.2. Impacts of Aerosol Microphysics in GCM Simulations and Simulated Spectra

Aerosols are present in every atmosphere of our solar system planets and moons. Clouds have also been observed in exoplanet's atmospheres such as the super-Earth GJ-1214b (Kreidberg et al. 2014), the gaseous giant WASP-12b (Wakeford et al. 2017), and WASP-31b (Sing et al. 2016). Hazes have been observed on WASP-6b (Nikolov et al. 2015) and HAT-P-12b (Sing et al. 2016). They have not been observed for terrestrial-size exoplanets yet but simulations using GCMs and PSG have shown that they dramatically flatten the transmission spectrum, preventing an exhaustive atmospheric characterization from space observatories (Fauchez et al. 2019; Komacek et al. 2020; Suissa et al. 2020).

However, the detailed aerosol microphysics is uncertain for exoplanet atmospheres. Yet, changes in the microphysical and optical properties can have a very large impact on the climate simulation and simulated spectra. To improve our understanding of aerosol properties in exoplanet atmospheres, we need data from the lab but also from JWST and ARIEL. If a statistical study is performed on such data it may allow us to discriminate between cloud particles and hazes that differ in terms of size and microphysical/optical properties. Also, linear polarization is a powerful tool with which to retrieve cloud microphysical/optical properties as is performed for Earth using, for instance, POLDER/PARASOL data (Goloub et al. 2000). Finally, we have to improve our connection with other communities such as Earth scientists, paleoclimatologists, and solar system planetary scientists to better share data (remote sensing + in situ) and methods of applying data to exoplanet atmospheres.

In addition data modeling studies can also be very helpful. For instance, a sensitivity study on cloud microphysics can be performed by varying cloud particle size and amount of cloud condensation nuclei to simulate their impact on simulated spectra. Also, modeling work could allow us to better understand how spatial heterogeneity (horizontal and vertical resolution, cloud gap fraction, and overlap) affects both transmission and reflection spectra. These improvements may necessitate the inclusion of biological coupling for both haze (microbial, plant) and fires and therefore to develop computational physics packages, chemistry packages, and increased capabilities for capturing spatial and temporal heterogeneity.

More direct collaboration needs to be done with the climate modelers and observation simulators to bring consistency between assumptions about radiative transfer. More observations of Earth transmission spectra are therefore needed, for example, the Atmospheric Chemistry Experiment—Fourier Transform Experiment (ACE-FTS) on board the SCISAT-1 satellite provides observation in the 2.2–13.3 μ m window. This emphasizes the benefit of Earth and Planetary Science synergies.

4.7. Synergy between EBMs, 1D Radiative-convective, and Photochemical Models with GCMs

4.7.1. EBMs in the THAI Workshop

The HEXTOR energy balance model (EBM) was used to conduct the THAI scenarios, using both a latitudinal and longitudinal mode (J. Haqq-Misra & B.P. Hayworth 2021, in preparation). HEXTOR is a one-dimensional EBM based on the model by Williams & Kasting (1997). The model is typically run in a latitudinal mode, which reproduces Earth's mean annual climate. The model can also be used to explore changes in Earth's climate due to past and future orbital variations and possible feedback from anthropogenic forcing (Haqq-Misra 2014). Prior versions of this model have represented radiative transfer with a basic linear relationship (Haqq-Misra 2014) or with a polynomial fit of 1D radiativeconvective climate calculations (Williams & Kasting 1997; Batalha et al. 2016; Haqq-Misra et al. 2016; Hayworth et al. 2020). The current version of HEXTOR attempts to improve the accuracy of the radiative transfer in the model by using a lookup table, which conducts a nearest-neighbor interpolation for outgoing longwave radiation (OLR) and albedo using a database containing thousands of 1D radiative-convective climate calculations. This provides an advantage in accuracy at the cost of added computational expense. During the THAI workshop, Dr. Haqq-Misra showed that HEXTOR in a latitudinal configuration either underestimates or overestimates the global average temperature in the THAI simulations, because the hemispheric differences between the day and night sides cannot be represented with a single dimension in latitude; however, he also showed that HEXTOR can also be configured as a longitudinal EBM through a coordinate transformation, which places the substellar point at the north pole and allows the day-to-night side contrast to be represented more accurately (Fortney et al. 2010; Koll & Abbot 2015; Checlair et al. 2017, J. Haqq-Misra & B.P. Hayworth 2021, in preparation). Longitudinal EBMs, either along the equator like HEXTOR or with full lat-lon resolution, can provide constraints on climate across broad parameter spaces or for long time integrations, which can be useful in identifying specific problems to study further with GCMs.

VPLanet (Barnes et al. 2020) includes an EBM called POISE (Planetary Orbit-Influenced Simple EBM), a one-dimensional seasonal EBM that reproduces Earth's annual climate as well as its Milankovitch cycles (see North & Coakley 1979;

Huybers & Tziperman 2008; Deitrick et al. 2018). Though the model lacks a true longitudinal dimension, each latitude is divided into a land portion and a water portion, with distinct heat capacities and albedos, and heat is allowed to flow between them. Ice can accumulate on land at a constant rate when temperatures are below 0 °C while melting/ablation occurs when ice is present and temperatures are above 0 °C. Sea ice forms when a latitude's temperature drops below -2 °C (accounting for salinity) and melts when higher. To account for ice-sheet flow, bedrock depression, lithospheric rebound, and ice-sheet height, they employ the formulations from Huybers & Tziperman (2008). The bedrock depresses and rebounds locally in response to the changing weight of ice above, always seeking isostatic equilibrium. POISE is thus a self-consistent model for ice-sheet growth and retreat due to instantaneous stellar radiative forcing, orbital elements, and rotational angular momentum.

4.7.2. 1D Radiative-convective and Photochemical Models in the THAI Workshop

One-dimensional radiative-convective climate and photochemical models are 1D models representing a vertical atmospheric column assuming plane-parallel waves in hydrostatic equilibrium. In the photochemical models, the vertical transport takes into account molecular and eddy diffusion and are able to represent a complex photochemistry. One-dimensional models have been widely used by the community to determine the edges of the habitable zone (Kopparapu et al. 2013) and to study the ancient Earth (Arney et al. 2016, 2017) and various exoplanets (Lincowski et al. 2018; Meadows et al. 2018). In this workshop, THAI simulations with the Atmos 1D model (Wunderlich et al. 2020) were presented by Andrew Lincowski following a two-column approach. Dr. Lincowski has shown that two 1D radiative-convective atmospheric columns are able to reproduce the day-night temperature contrast simulated by GCMs while keeping an advantage in terms of computational time (Lincowski et al. 2021, in preparation in this focus issue).

4.7.3. Synergy between GCMs, EBMs, and 1D Models

GCMs are very complex models that require significant time to converge. Lower-dimensional models such as EBMs or 1D radiative-convective climate and photochemical models, while ideal to explore large parameter sweeps, lack a representation of atmospheric dynamics, surface heterogeneity, and clouds. The computational efficiency of EBMs enables them to simulate climates on much longer timescales of thousands or millions of years to explore orbital and rotational effects on climate (e.g., Spiegel et al. 2009; Deitrick et al. 2018). EBMs are typically 1D in latitude and solve a single partial differential equation for surface temperature. Temperature then depends on incoming stellar flux (instellation), heat diffusion, albedo, and the outgoing longwave radiation (OLR). The OLR and albedo are parameterized with simple formulations (North & Coakley 1979; Spiegel et al. 2009; Rose et al. 2017; Palubski et al. 2020), though several studies have made advancements by fitting polynomials to radiative-convective models (Williams & Kasting 1997; Haqq-Misra et al. 2016). The chief challenge of these models comes from the parameterization of atmospheric dynamics in terms of a heat diffusion term and accuracy in parameterizing the radiative transfer. For this reason, synergy

with GCMs is necessary to ensure some measure of accuracy and predictive power from EBMs.

One-dimensional EBMs and radiative-convective climate models coupled with photochemical models can explore a very large parameter space (i.e., star and planet properties, instellation, rotation and orbital periods, eccentricity, atmospheric properties, etc.) and can identify key points of interest in the parameter space that 3D models can then investigate. For instance, 1D models can be used to determine the likely chemical state as input to a GCM. GCMs can also be used to determine cloud coverage percentage and dynamical model as input to 1 and 1.5D models. GCMs can be run with simple tracer chemistry with haze precursors and 1D photochemical models can be used to figure out what happens next with haze formation/chemistry etc. Using both 1D and 3D models simultaneously would allow one to get a more complete picture of chemistry, clouds, and observables.

It has also been highlighted during the THAI workshop that interactions between the atmosphere and interior of terrestrial planets require more attention than currently given. This would require improving the collaboration with geologists/geophysicists. Such coupling should probably first be developed in 1D following a "planet evolution model" approach based on an asynchronous coupling employing a mixture of (short term) climate calculations and long-term simulations (for glaciers, but also longer processes as well).

Finally, it is important to predict in advance, with a hierarchy of models, what we might see and have the models ready to interpret the data. Ideally, upstream modeling work should not be constrained by anticipated observational sensitivity.

5. The Future of Exoplanet GCMs, Results of the Preworkshop Survey

Several weeks prior to the workshop, an online survey was sent to all THAI participants to poll their opinion on what the field of exoplanet GCMs might look like in the coming decades. The aim of this exercise was mainly to highlight key modeling developments that need to be pushed by the community to move the field forward in the best possible directions.

A total of 35 participants completed the online survey. Participants have different levels of career advancement (3 undergraduate students, 4 graduate students, 13 early-career scientists, 12 midcareer scientists, and 3 senior scientists) and work in several continents (17 in Europe, 14 in North America, 5 in Asia, and 1 in Oceania). The survey consisted of a dozen questions, the main results of which are summarized below.

(1) High-resolution simulations: global or local? With the increase in available computing resources and the need to simulate atmospheric processes such as convection and clouds without using empirical parameterizations, high spatial resolution seems to be an attractive development pathway of the exoplanet GCM field for the coming decades. It is in fact one of the main directions of development in the modeling of the future of Earth's climate (Stevens et al. 2019). We asked the survey participants if they thought that the future of very high spatial resolution simulations for exoplanets was on the side of global or local simulations (i.e., simulations performed on a local grid and then used to derive parameterizations of subgrid processes to be used in low spatial resolution GCM simulations). The results, which are presented in Figure 1, show that most respondents believe that the hierarchical approach (local

high-resolution simulations to derive subgrid parameterizations for low-resolution GCM simulations) is the most promising for the field. It should be noted that several recent works on exoplanet atmospheric modeling go in this direction (Koll & Cronin 2017; Zhang et al. 2017; Sergeev et al. 2020; Lefevre et al. 2021).

(2) Most important processes to be modeled in fully coupled 3D GCMs. As more computing resources become available, it is becoming increasingly possible to build fully coupled 3D GCMs, i.e., GCMs that include all processes at play (chemistry, aerosols, oceans, glaciers, etc.) in/on a planetary atmosphere. It is by combining all of these processes at the same time-in the same way that it is done for fully coupled Earth GCMs (Sellar et al. 2019)—that it will be possible to build virtual planetary atmospheres that are more and more realistic and therefore able to interpret the observations. It is in this context that we asked the survey participants to prioritize the processes for which it is most important today to focus our efforts. The results, which are presented in Figure 2, show that most respondents ranked clouds/hazes and convection as the first and second most important processes for the field to focus on. This is most likely because clouds/hazes (and moist convection, which leads to cloud formation) have been identified as the most serious limit for probing the composition of exoplanetary atmospheres, in particular using the transit spectroscopy technique (Fauchez et al. 2019; Komacek et al. 2020). This interpretation is also reflected in the results of the open-ended question, "According to you, which developments should be prioritized to connect GCM models to ongoing and future observations of exoplanets?" The vast majority of those who answered this question did indeed mention clouds as the top priority for modeling efforts.

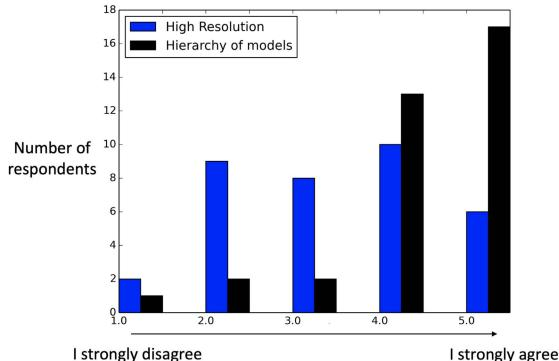
(3) Best strategies to limit the computing time needed to perform fully coupled 3D GCM simulations. Despite the increase in available computing resources, some atmospheric and/or surface processes can be extremely costly in computing time. We thus asked the survey participants what they felt were the best strategies to address this issue. The results are presented in Figure 3. Most respondents believe that the increase in computing resources will not be sufficient to address the issue and that instead efforts should be put into improving the efficiency of numerical codes as well as on developing new strategies to accelerate the convergence of models.

(4) Computing language. The effectiveness of GCMs as well as their usability and their ability to evolve over time depends on the programming language in which they are written. Most GCM codes are mainly written in Fortran—the oldest highlevel programming language—and one can thus wonder if these codes require to be converted to a more modern language, such as Python. However, the time required to convert these codes would be tremendous and Fortran remains a very fast language to perform the GCM calculations. We therefore keep using them as legacy codes.

We therefore asked the survey participants if they believe that GCM codes should be converted from Fortran to modern languages (Figure 4). Opinions were very divided, with a slight prevalence for negative answers. This issue has also been the subject of intense debate during the third day of the workshop.

Among the disadvantages of Fortran that have been put forward:

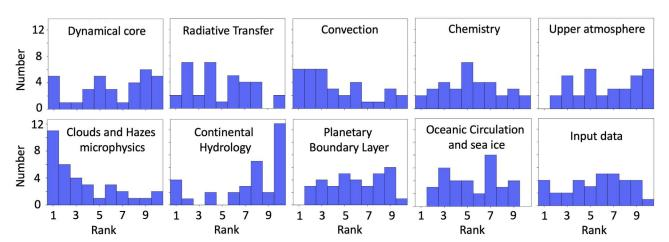
Do you think that the future of global climate modeling is:



I strongly disagree

Figure 1. Results of the first item of the survey: "Do you think that the future of global climate modeling is..." (1) First possibility (in blue): high (spatial) resolution, thanks to increased computing resources? (e.g., to simulate explicitly convection processes directly in GCMs) and (2) Second possibility (in black): using a hierarchy of models ranging from very fine resolutions to global scale? (e.g., to simulate explicitly convection in an idealized box to derive subgrid-scale parameterizations for GCMs).

> Many projects are currently underway to improve the representation of the different processes involved in exoplanet climate modelling.



Prioritize the development of these processes

Figure 2. Results of the second item of the survey: "Many projects are currently underway to improve the representation of the different processes involved in exoplanet climate modeling. Can you prioritize the development of these processes in the order you consider appropriate below? (1 is highest priority; 10 is lowest priority) For example, choose 1 for convection (1st priority); 2 for continental hydrology (2nd priority); 3 for cloud/hazes microphysics (3rd priority) ... until dynamical core (10th and last priority)"

Coupled GCMs (with chemistry, clouds, oceans, etc.) can be computationally very expensive. What strategies should we prioritize to overcome this issue?

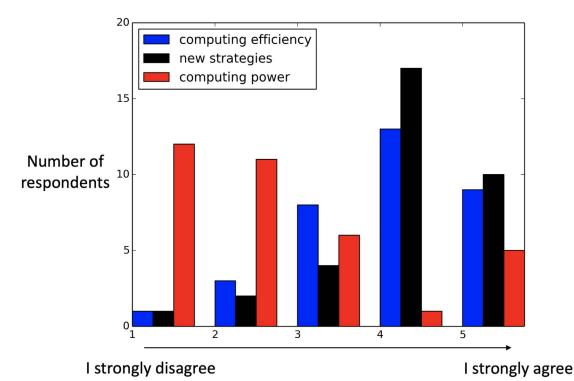


Figure 3. Results of the third item of the survey: "Coupled GCMs (with chemistry, clouds, oceans, etc.) can be computationally very expensive. What strategies should we prioritize to overcome this issue? (1) First possibility (in blue): improving GCM codes to make them less resource intensive. (2) Second possibility (in black): exploring new strategies (e.g., asynchronous coupling, a convergent suite of simulations, etc.) to accelerate the convergence of GCM simulations. (3) Third possibility (in red): thanks to Moore's law, this will not be an issue anymore in the future."

- 1. Fortran is difficult to handle for new generations of students (accustomed to other modern object-oriented programming languages, e.g., Python). This may highly impact the attractiveness of the field, with a risk that these students and, more generally, scientific and engineering developers may turn away and/or lose the skills for sophisticated computer development in Fortran.
- 2. The community of developers of modern languages (e.g., Python) is now much wider, and therefore, there are many more libraries and contents that GCM codes could make use of.

And the responses from critics:

- 1. Once students know one programming language, they can in principle easily adapt to other languages.
- 2. Most GCM codes are several hundred thousand lines long, so in practice it is an excessive amount of work to convert a GCM code into another computer language.
- 3. Which language to choose for converting GCM codes? Python? C? How do you know if these languages will still be widely used 5, 10, 30 yr from now?
- 4. Fortran is a very efficient (and evolving) programming language, e.g., the last version is Fortran 2018. A first (reasonable) alternative is therefore to modernize the GCM codes to the most recent versions of Fortran. Fortran compilers are also highly optimized and fast.
- 5. Finally, a compromise could be found in using Python (or a graphic user interface (GUI)) as a wrapper to run a

GCM for which the core code would be in Fortran. Note that the UM GCM already uses such GUI, but it requires additional resources and funding to maintain and update it.

To summarize, the fact that Fortran is used for GCMs is historical but continues to be justified because it is a compiled language that has evolved to offer high performance, in particular for parallel operations on multicore or massively parallel environments. Alternative compiled languages are C or C++. Nevertheless, Python is currently the language growing in popularity to write scientific code in spite of the fact that is it is not a compiled language and thus much slower than Fortran, for instance. The runtime performance of Python can be improved by using precompiled libraries (e.g., numba or NumPy), but it has not yet been used to develop a GCM.

(5) Machine learning. Machine-learning (ML) techniques are on the verge of revolutionizing many fields of science, including astrophysics (e.g., Way et al. 2012; Ivezić et al. 2019) and exoplanets (e.g., Shallue & Vanderburg 2018; Armstrong et al. 2021). We thus asked the survey participants if they believe that ML)/Artificial Intelligence (AI) techniques could also significantly help atmospheric modeling and if so how. The results are presented in Figure 5. Opinions are again very divided, but with a significant peak for people with no opinions. This is most likely symptomatic of the fact that the use of ML techniques is a topic that has been very little discussed in the (exoplanet) atmospheric modeling community to date. Some survey participants mentioned that ML

Most of the GCMs are written in fortran (or C) language. **Do you think GCMs should be converted to other computing languages?**

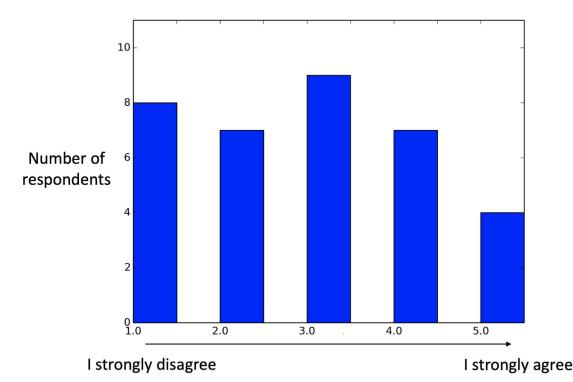


Figure 4. Results of the fourth item of the survey: "Most of the GCMs are written in Fortran (or C) language. Do you think GCMs should be converted to other computing languages?"

techniques can be used to derive better subgrid-scale parameterization, e.g., of convection. It is an avenue being currently explored for the modeling of Earth's climate (see e.g., Rasp et al. 2018). These ML techniques could also prove to be a promising way to connect local 3D high-resolution cloudresolving models with 3D low-resolution GCMs, in line with the first point of the survey.

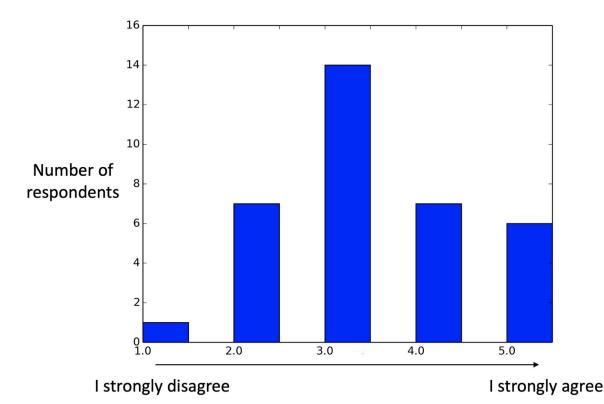
(6) Environmental impact of numerical simulations. Today's and especially tomorrow's GCM simulations (with the increase in both the resolution and number of physical and chemical processes taken into account) are and are likely to be very energy consuming, with a potentially high environmental footprint (greenhouse gas emissions, rare-earth metal mining, etc.). We thus asked the survey participants if they were concerned about the increasing energy cost and thus the environmental impact of GCM simulations. The results are presented in Figure 6. Opinions, which are again quite divided, were the subject of debate on the last day of the workshop.

One of the preliminary proposals that emerged from this discussion is to make the environmental impact of our work more transparent, for example, by stating in our publications the amount of greenhouse gases (e.g., in CO_2 tons equivalent) that were emitted for the study. As this carbon footprint can vary by several orders of magnitude from one country to another (depending on the carbonation level of the electricity network), from one GCM to another, from one parameterization used to another, from low to high resolutions, or depending on the number of simulations performed, it is very difficult to know the emissions associated with each study. More transparency on this subject would raise the community's

awareness and could ultimately contribute to impacting environmental policy decisions (e.g., at the level of researchers, so that they make the most intelligent use of available resources to avoid waste; at the level of the university in the choice of computing equipment, energy source of the cluster; at the national/international level, to encourage the decarbonization of the electricity networks).

It has also been mentioned that carbon offset strategies could be budgeted during proposal submission. However, the efficiency of carbon offset projects (including tree planting) is highly debated today (e.g., Gates 2021). Finally, it has to be noted that short and small workshops such as the THAI workshop are very well suited for remote solutions and would help mitigate research laboratories' carbon footprint release by flying to meetings.

This workshop report therefore recommends GCM users systematically disclose the amount of CO_2 released by running computer simulations and eventually consider a carbon mitigation plan. While it has not been actively discussed during the THAI workshop, it is important to mention here the access to GCM data postpublication. Discussions among coauthors generally agree that GCM data should be made available postpublication, when possible. However, the amount of GCM data can be very large, which may lead to additional fees to store them on disks and/or clouds beyond the limit that is usually allowed for free. It has also been discussed that it is actually quite rare that data from a published study are effectively downloaded and used. Therefore, the ratio benefit to cost of systematically making available GCM data may not always be relevant. Also, some models are inherently



Do you think that artificial intelligence (AI) techniques could significantly help atmospheric modeling?

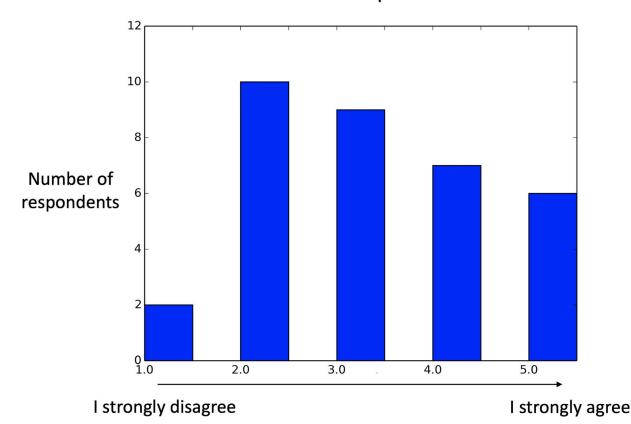
Figure 5. Results of the fifth item of the survey: "Do you think that artificial intelligence (AI) techniques could significantly help atmospheric modeling?"

proprietary and serve the community better that way than if they would become open source. Indeed, it requires a lot of resources and personnel to keep a large and complex code at the forefront of its field. This is the case for instance of the UM owned by the UK Met Office. The proprietary license, however, does not prevent sharing output data and configuration files, which is the case for UM's contribution to THAI.

6. Creating a Diverse and Inclusive International Community in the Exoplanet GCM Field

The workshop also included discussions on taking concrete action to improve aspects of diversity, inclusion, equity, belonging, and justice that will have long-term implications. The workshop organizers decided to include such discussions because of the potential benefits of having a field that is representative of and open to the diversity of our society. These issues are inherently cultural in nature; as such, how they are viewed is a function of the different disciplinary and national cultures engaged in an interdisciplinary and international endeavor, such as this workshop. That said, the effects of discrimination are severe and well documented. A report recently outlined the barriers to access for women to permanent astronomy positions in France (Berné & Hilaire 2020). The American Astronomical Society Task Force on Diversity and Inclusion in Astronomy Graduate Education has published a report discussing strategies to improve diversity and fairness in graduate school education (Rudolph et al. 2019). The US National Academy of Sciences, Engineering, and Medicine published a workshop report on the impacts of racism on Black

people in sciences and engineering (National Academies of Sciences, Engineering, and Medicine 2020), a report on the impacts of race and ethnicity on health care (Nelson 2002), and of the prevalence and impacts of sexual harassment across academia (National Academies of Sciences, Engineering, and Medicine 2018). They also provided a top-level strategy for "reducing barriers to scientific excellence" in their Exoplanet Science Strategy. That report included the finding that "development and dissemination of concrete recommendations to improve equity and inclusion and combat discrimination and harassment would be valuable for building the creative, interdisciplinary teams needed to maximize progress in exoplanet science over the coming decades" (Wang et al. 2019, pp. 693–708). If our field can make and follow such recommendations, it would likely generate improvements to our work, as suggested by other research; for example, increased diversity is shown to lead to an improvement in the productivity and outputs from groups and reorganizations (Page 2008), and cultures of inclusivity bring about an improvement of morale and a decrease in conflict (Nishii 2013). The need for inclusivity also extends to academic and disciplinary considerations. This research exists at the overlap between Earth Sciences, astronomy, planetary sciences, and heliophysics. Incorporating the perspectives of these different disciplines is critical to success. Similarly, this research community is global in extent, with teams conducting GCM simulations in many countries across multiple continents. Finally, this research faces any workforce challenges that other work in academics is presented with.



Are you concerned about the increasing energy cost and thus the environmental impact of GCM simulations?

Figure 6. Results of the sixth item of the survey: "Are you concerned about the increasing energy cost and thus the environmental impact of GCM simulations?"

Based on this research, the workshop organizers believed that increasing the field in these ways will increase the variety of perspectives in our work, which will ultimately serve to improve the outputs from the community. They considered ways to ensure the workshop would do this along multiple axes of diversity, including but not limited to disciplines, institutions, genders, races, ethnicities, sexual orientations, disability statuses, cognitive diversity, nationalities, political affiliation, career stages, generations, job ranks, and levels of professional stability. Each of these aspects of diversity will require consideration on their own; in turn, action on any of them will also serve to lessen the negative impacts of discrimination in other areas. The workshop organizers included such considerations into the very structure of the meeting. To ensure accessibility across a global community, working in the context of a pandemic, they recorded lectures and made them available for later viewing and created a Slack space for asynchronous communication. To account for the interdisciplinary scope of the meeting, the organizers posted introductory talks before the start of the meeting to familiarize everyone with terminology and tools. To prevent harassment, participants agreed to adhere to a code of conduct that was shared on the meeting's home page. And the workshop included discussions of diversity in the field. One difficult issue was to determine how to structure these conversations. Originally, this discussion was scheduled as a "breakout discussion" run in parallel with scientific/technical breakout discussions. However, some participants suggested we instead hold this as a

"whole group" discussion so that everyone would be engaged in the conversation and so that those wanting to work on these efforts did not have to "trade" discussions of these issues against technical/research discussions they also wanted to engage in. In response to this feedback, we dedicated time for the entire workshop community to discuss these issues, even though that came at the costs of a disruption to the planned schedule and less time for the breakout sessions.

Our discussions on diversity were organized around the idea of appreciative inquiry, where individuals share stories of past successes. In this case, we discussed "a time when you were part of a diverse team in early career, which really benefited from its diversity." We asked about the environments in which that success was found to highlight those instances of success. This discussion highlighted a number of areas of past success; we relate some of those examples here. In situations where there was good diversity along one or more axes, it helped value other areas of diversity as it also nurtures a sense of inclusivity in the organization. One participant claimed that leadership played a positive role in groups they had previously been a part of and that good leadership helped the group advance their degree of inclusivity in that community. Smaller group discussions were noted as helpful, as they gave voice to the perspectives of different backgrounds. In some cases, the diversity in a group provided extrinsic value, such as when a TA (teaching assistant) spoke the same languages as students and helped them learn class material or differing perspectives produced better results. There was also discussion of open recruitment for positions and for selection criteria centered on underlying skills, not statistics such as GPA or citations. General strategies that were discussed included training the next generation of role models, being an ally to people from underrepresented groups, and acknowledging both the real progress we have made and the challenges we have yet to address.

There is a related issue raised at our meeting that our community must also grapple with: that of equity for individuals without tenured positions. This group includes people in non-tenure-track faculty or research roles, as well as tenure-track faculty who have not yet received tenure. The community of non-tenured researchers is growing, both in real terms and as a percentage of our fields. As a result, the discrepancies in salary, financial security, and privileges in the workplace are increasing in their impacts on our ability to do this work (University of Oregon Social Sciences Feminist Network Research Interest Group 2017; Bourne 2018). The related stresses have impacts on the morale in our field, and it reduces the flexibility people have to spend time on these endeavors, which may not be the ones that lead to promotion. Additionally, at some institutions these discrepancies can block access to resources-such as funding for community service work. In that context, it can create the paradoxical situation where the people that have the time to conduct intermodel comparison simulations are the ones that do not have the funding or the professional stability for that activity. Specifically, workshop discussions highlighted that GCMs are very complex tools with generally steep learning curves for building, running, and modifying the codes. They also converge after days, weeks, or sometimes months of computation and can produce GB to TB in output to sort through. While Earth climate science departments are familiar with these timescales and expectations, the intersection of climate modeling with the fast-paced and hypercompetitive environment of exoplanet science and astronomy can prove challenging in terms of career advancement metrics. In a very competitive field where scientific productivity as an earlycareer scientist is crucial, being a GCM modeler may be inhibiting, due to the long timescale to produce good and original science. This is especially true if they are similarly compared to and evaluated against, for instance, observers that have a higher rate of publications and discoveries. Like other aspects of diversity and inclusion, this issue's impact can compound other axes of power and privilege and also leave individuals without the energy and career stability needed to address other aspects of diversity.

These discussions were short, so the above approaches are a small subset of what is needed to improve the field. However, they provide a starting point for the necessary, sustained discussion on this topic. This will ultimately require thinking vertically across career stages, to develop a pipeline that allows people from any background the opportunity to join and meaningfully contribute to our field. We must then ensure those various backgrounds are included in our intellectual discussions and work, with the intentional organization of open and inclusive conversations. We must work to ensure both formal and informal policies in the field are antidiscriminatory in nature. And our institutions need to do better to ensure equity and opportunity for people from all these backgrounds, and for people from different career stages and levels of job security.

7. Conclusions of the Workshop and Perspectives

The THAI workshop has allowed the exoplanet GCM community, focused on terrestrial planets, to discuss the role of GCMs in exoplanet characterization. THAI has been used as a vector in discussions between the various GCM groups (ExoCAM, LMD-G, ROCKE-3D, UM, THOR, Isca, etc.). From the THAI experiment, it is clear that clouds are the largest source of differences between the models. The average altitude of clouds and their optical thickness at the terminator affect the continuum level of the simulated transmission spectra. Various continuum levels therefore imply different detectability of molecular absorption lines, thereby impacting predictions of the detectability of an atmosphere with future space observatories such as JWST. Three papers are currently in preparation to present the THAI results and will be included within a focus issue, "Collection of model papers for GCM, EBM, and 1D models applied to THAI" in the Planetary Science Journal alongside this workshop report.

The future of exoplanet GCMs will likely require the use of a hierarchical approach (i.e., simulations performed on a local grid in order to derive parameterizations of subgrid processes to be used in low spatial resolution GCM simulations) and will not necessarily lean toward higher spatial resolutions. In addition, the workshop participants have identified clouds/ hazes and convection as the first and second most important processes for the field to focus on in the upcoming years.

GCMs do not have to be used alone—a scientific approach using a hierarchy of models such as EBMs, 1D radiativeconvective models, and GCMs is the key to progress efficiently on prediction observation and interpreting data. However, GCM simulations are computationally expensive and—in a world where the climate is globally changing—the CO₂ emissions released by heavy computing should be controlled with strategies to reduce these emissions at a community level.

THAI has also demonstrated the utility of intermodel comparison for exoplanet science. To continue this initiative, we have proposed the Climates Using Interactive Suites of Intercomparisons Nested for Exoplanet Studies (CUISINES) that will host additional intercomparisons among exoplanet characterization studies in the future. A formal workshop on best practices for such intercomparisons will be organized in fall 2021 to optimize the collaboration and science returns of CUISINES.

If we wish to successfully grow our understanding of Earth and the worlds beyond our own atmosphere, we need to ensure the GCM community reaches more diverse audiences. We hope that implementing Diversity and Inclusion initiatives—such as bridge programs—will help move the scientific community forward in a way that brings equitable collaborations in the coming years.

The workshop SOC acknowledges funding support from the Nexus for Exoplanet System Science (NExSS). T.F., R.K., S.D.-G., and M.J.W. acknowledge support from the GSFC Sellers Exoplanet Environments Collaboration (SEEC), which is funded in part by the NASA Planetary Science Divisions Internal Scientist Funding Model. M.T. received funding from the European Research Council (ERC) under the European Unions Horizon 2020 research and innovation program (grant agreement No. 724427/FOUR ACES) and from the European Unions Horizon 2020 research and innovation program under the Marie Sklodowska-Curie grant Agreement No.

832738/ESCAPE. M.T. thanks the Gruber Foundation for its generous support. This work has been carried out within the framework of the National Centre of Competence in Research PlanetS supported by the Swiss National Science Foundation. M.T. acknowledges the financial support of the SNSF. M.J.W. and L.S. acknowledge funding support through NASA's Nexus for Exoplanet System Science (NExSS) via the ROCKE-3D working group. E.T.W. acknowledges funding support through NASA's Nexus for Exoplanet System Science (NExSS) via the Virtual Planetary Laboratory and the ROCKE-3D working groups. G.G. acknowledges funding by the European Union's Horizon 2020 research and innovation program under the Marie Sklodowska-Curie grant Agreement No. 796923/Hot-TEA. M.L. acknowledges funding from the European Research Council (ERC) under the European Union's Horizon 2020 research and innovation program (grant agreement No. 740963/EXOCONDENSE). French coauthors were granted access to the High-Performance Computing (HPC) resources of Centre Informatique National de l'Enseignement Supérieur (CINES) under allocation Nos. A0060110391 and A0080110391 made by Grand quipement National de Calcul Intensif (GENCI).

D.E.S., N.J.M., and I.A.B. acknowledge use of the Monsoon system, a collaborative facility supplied under the Joint Weather and Climate Research Programme, a strategic partnership between the Met Office and the Natural Environment Research Council. Some of this work was performed using the DiRAC Data Intensive service at Leicester, operated by the University of Leicester IT Services, which forms part of the STFC DiRAC HPC Facility (www.dirac.ac.uk. The equipment was funded by BEIS capital funding via STFC capital grants ST/K000373/1 and ST/R002363/1 and STFC DiRAC Operations grant ST/R001014/1. DiRAC is part of the National e-Infrastructure. This research also made use of the ISCA High Performance Computing Service at the University of Exeter. We acknowledge support of the Met Office Academic Partnership secondment program. This work was partly supported by a Science and Technology Facilities Council Consolidated Grant (ST/R000395/1). We thank Dorian S. Abbot and the anonymous reviewer for comments that greatly improved our manuscript.

Software: MATPLOTLIB (Hunter 2007).

Appendix Appendix Information

A.1. Presentation of the THAI GCMs

In this section we briefly review the four primary 3D climate models used in the THAI project: ExoCAM, LMD-G, ROCKE-3D, and UM.

A.1.1. ExoCAM

ExoCAM is an exoplanet branch of the Community Earth System Model (CESM) version 1.2.1. CESM is provided publicly by the National Center for Atmospheric Research in Boulder, CO (http://www.cesm.ucar.edu/models/cesm1.2/), and ExoCAM is freely available on GitHub (https://github. com/storyofthewolf/ExoCAM). To use ExoCAM, the user must first obtain CESM v1.2.1, and then ExoCAM is installed as a patch on top of the core CESM code. ExoCAM was developed by E.T. Wolf to facilitate accessible configurations for exoplanet and planetary modeling and is now used by several different research groups in the community. The

ExoCAM code package includes model configurations, initial condition files, source code modifications, and an accompanying flexible correlated-k radiative transfer model, ExoRT https://github.com/storyofthewolf/ExoRT). ExoRT can be run coupled to the 3D model or in a standalone 1D mode and has several supported gas absorption schemes. Typically, ExoCAM is run utilizing the cloud and convection physics from the Community Atmosphere Model (CAM) version 4 (Neale et al. 2010), and a finite-volume dynamical core (Lin & Rood 1996); however, ExoCAM can be configured to leverage other CESM-supported dynamical cores (e.g., spectral element cubed sphere) and physics routines as desired (e.g., CAM5, CARMA). Likewise, ExoCAM is most often run using a $4^{\circ} \times 5^{\circ}$ horizontal resolution and 40 vertical atmospheric layers up to 1 mbar pressures; however, ExoCAM can easily be run with other supported model resolutions (e.g., Wei et al. 2020) and model tops (e.g., Suissa et al. 2020) with relative ease. For the THAI simulations, ExoCAM was run with $4^{\circ} \times 5^{\circ}$ horizontal resolution, 51 vertical layers extending to 0.01 mbar pressures, configured with CAM4 cloud and convection physics, and with the ExoRT radiation scheme originally developed for Archean Earth atmospheres described in Wolf & Toon (2013). ExoCAM, coupled to ExoRT, has been used to study a variety of problems including deep paleoclimates for Earth (Wolf & Toon 2013, 2014), stellar and CO₂-driven moist greenhouse climates (Wolf & Toon 2015; Wolf et al. 2018), the climate of Earth-like exoplanets around solar-type stars (Wolf et al. 2017; Adams et al. 2019; Kang 2019a, 2019b, 2019c), tidally locked exoplanets around M-dwarf stars (Kopparapu et al. 2017; Komacek & Abbot 2019; Yang et al. 2019a; Komacek et al. 2019, 2020, 2020; Rushby et al. 2020; Suissa et al. 2020; Wei et al. 2020; Zhang & Yang 2020), and Earth-like planets in circumbinary systems (Wolf et al. 2020).

A.1.2. LMD-G

The LMD-G GCM-or the LMD Generic model-is a 3D Global Climate Model historically developed at the Laboratoire de Meteorologie Dynamique (LMD) in Paris, France. The model originally derives from the LMDz 3D Earth (Hourdin et al. 2006) and Mars (Forget et al. 1999) Global Climate Models, but it benefits from the lessons learned by developing GCMs for most atmospheres in the solar system, where models can be tested against a wide range of observations (Forget & Lebonnois 2013). It solves the primitive equations of geophysical fluid dynamics using a finite-difference dynamical core on an Arakawa C grid. The LMD-G GCM is equipped with flexible radiative transfer (based on the correlated-k method; Wordsworth et al. 2011) and thermodynamics/cloud microphysics packages with the objective of being able to simulate any cocktail of atmospheric gases (as long as spectroscopic data sets are available) and aerosols. In particular it can account for the condensation of both minor and major constituents of an atmosphere. Most planetary (planet size, mass, rotation period, topography, etc.) and stellar parameters (insolation, input spectrum) can be easily adapted for a wide range of planets. LMD-G has been used in many climate studies for the past and future climates of solar system planets (Forget et al. 2013; Wordsworth et al. 2013; Charnay et al. 2013, 2014; Leconte et al. 2013b; Turbet et al. 2017a, 2017b, 2020) and exoplanets in a wide range of conditions (Wordsworth et al. 2011; Leconte et al. 2013a; Charnay et al. 2015a, 2021; Bolmont et al. 2016; Turbet et al. 2016). It was specifically adapted and used for the TRAPPIST-1 planets in Turbet et al. (2018) and Fauchez et al. (2019). More information on the model (code, user manual, tools, publications) can be found on http://www-planets.lmd.jussieu.fr/. Recently, the flexible physical parameterizations of LMD-G have also been interfaced with LMD's next-generation icosahedral dynamical core DYNAMICO (Dubos et al. 2015), which is particularly suitable for massively parallel architectures. DYNAMICO has been used to perform high-resolution simulations of the solar system's giant planets (Cabanes et al. 2020; Spiga et al. 2020; Bardet et al. 2021) and carries many promising perspectives for exoplanet studies (Sainsbury-Martinez et al. 2019).

A.1.3. ROCKE-3D

The Resolving Orbital and Climate Keys of Earth and Extraterrestrial Environments with Dynamics (ROCKE-3D) is a GCM developed at NASA Goddard Institute of Space Studies (GISS) (Way et al. 2017). ROCKE-3D is based on its parent Earth climate GCM GISS ModelE2 (Schmidt et al. 2014), which is used for the Coupled Model Intercomparison Project Phase 6 (CMIP), currently in its sixth version. For the THAI intercomparison ROCKE-3D version Planet_1.0 was used. ROCKE-3D Planet 1.0 was run at an atmospheric horizontal resolution of $4^{\circ} \times 5^{\circ}$ with 40 vertical atmospheric layers. The atmospheric model top was 0.1 mbarc ($\sim 60 \text{ km}$ altitude). Because ROCKE-3D is an extension of its parent Earth model, it brings along many features of the parent model including river and underground runoff, ground hydrology for different soil types, and a dynamic lakes mode where lakes can either accumulate or dissipate depending upon the competition between evaporation and precipitation. The Planet_1.0 version of ROCKE-3D used in the THAI intercomparison is extensively documented in Way et al. (2017), where one can find a more detailed description of its capabilities, features, and limitations. One important area where ROCKE-3D differs from its parent model comes from its use of a completely different radiative transfer scheme called SOCRATES (see Appendix A.1.4) which offers far more flexibility than the default GISS scheme. At the same time, SOCRATES is more computationally demanding than the default GISS scheme. Whereas the GISS scheme was designed to be extremely fast, it is only available for use with modern Earth atmospheric pressures and gas mixing ratios. ROCKE-3D coupled with SOCRATES has been used in a variety of climate studies for solar system planets through time (Way et al. 2016; Del Genio et al. 2018, 2020; Way & Del Genio 2020) and beyond (Way & Georgakarakos 2017; Kane et al. 2018; Way et al. 2018; Aleinov et al. 2019; Colose et al. 2019; Del Genio et al. 2019; Olson et al. 2020).

A.1.4. UM

The UM has been developed by the UK Met Office and UM Partnership over the last 30 yr with the aim of being able to use the same model for both operational weather forecasting and climate simulation. The UM can be run with a range of planetary parameters, spatial and temporal resolutions, in global (Walters et al. 2019) or regional (Bush et al. 2020) configurations. The UM's dynamical core solves the equations of motion using a semi-implicit, semi-Lagrangian method (Wood et al. 2014), with variables discretized on an Arakawa C

grid in the horizontal and a staggered height-based terrainfollowing Charney–Phillips grid in the vertical. The dynamical core is capable of solving a range of dynamical equations from the most simplified primitive equations to those close to the full nonhydrostatic equations for a compressible fluid (see White et al. 2005; Mayne et al. 2014b). The UM includes sophisticated physical parameterizations for subgrid-scale turbulence, convection, water cloud, and precipitation, as well as radiative transfer, which is solved by the open-source, two-stream, correlated-*k* code SOCRATES, accessible at https://code. metoffice.gov.uk/trac/socrates and surface and subsurface processes.³⁶ Note that through the SOCRATES radiative transfer code, the UM is capable of generating synthetic spectra for any given 3D simulation (e.g., Lines et al. 2018a; Boutle et al. 2020).

Adaptation and application of the UM to exoplanets have been led by the Exeter Exoplanet Theory Group (EETG; exoclimatology.com). The UM was initially benchmarked against a range of standard Earth-like planet tests (Mayne et al. 2014a), opening an avenue for studying temperate extraterrestrial atmospheres. Using the UM, various climate processes in the atmospheres of tidally locked rocky exoplanets have been studied, focusing on the impacts of planet eccentricity and atmospheric composition (Boutle et al. 2017), size and location of a substellar continent (Lewis et al. 2018), treatment of convection (Sergeev et al. 2020), host star spectrum (Eager et al. 2020), presence of mineral dust (Boutle et al. 2020), and an interactive ozone cycle (Yates et al. 2020).

The versatility of the UM allowed for its application to a range of gas-giant atmospheres, primarily H-/He-dominated hot Jupiters. After a successful adaptation of the radiative transfer code (Amundsen et al. 2014, 2017), the UM was used to explore flow structures in hot-Jupiter atmospheres (Mayne et al. 2017; Debras et al. 2019, 2020) and to demonstrate that for smaller planets with extended atmospheres (i.e., mini Neptunes; see Section 4.2), the often used primitive equations may not accurately capture the atmospheric dynamics (Mayne et al. 2019). Additionally, a flexible gas-phase chemistry scheme (Drummond et al. 2016) was coupled to the UM, allowing for 3D simulations of H-/He-dominated atmospheres with both equilibrium (Drummond et al. 2018) and kinetic (Drummond et al. 2020) gas-phase chemistry. To parameterize clouds in the atmospheres of hot Jupiters, the UM was also coupled with both a detailed high-temperature microphysics scheme (Lines et al. 2018a, 2018b) and a steady-state simplified cloud scheme (Lines et al. 2019).

ORCID iDs

Thomas J. Fauchez https://orcid.org/0000-0002-5967-9631 Martin Turbet https://orcid.org/0000-0003-2260-9856 Denis E. Sergeev https://orcid.org/0000-0001-8832-5288 Nathan J. Mayne https://orcid.org/0000-0001-6707-4563 Aymeric Spiga https://orcid.org/0000-0002-6776-6268 Linda Sohl https://orcid.org/0000-0002-6673-2007 Russell Deitrick https://orcid.org/0000-0001-9423-8121 Gabriella Gilli https://orcid.org/0000-0002-2253-5802 Shawn D. Domagal-Goldman https://orcid.org/0000-0003-0354-9325

François Forget https://orcid.org/0000-0002-3262-4366 Richard Consentino https://orcid.org/0000-0003-3047-615X

³⁶ JULES (https://jules.jchmr.org/).

Rory Barnes (1) https://orcid.org/0000-0001-6487-5445 Jacob Haqq-Misra https://orcid.org/0000-0003-4346-2611 M. J. Way (1) https://orcid.org/0000-0003-3728-0475 Eric T. Wolf (1) https://orcid.org/0000-0002-7188-1648 Stephanie Olson https://orcid.org/0000-0002-3249-6739 Jaime S. Crouse (b) https://orcid.org/0000-0003-2273-8324 Estelle Janin ⁽ⁱ⁾ https://orcid.org/0000-0003-0475-8479 Emeline Bolmont https://orcid.org/0000-0001-5657-4503 Jérémy Leconte https://orcid.org/0000-0002-3555-480X Guillaume Chaverot https://orcid.org/0000-0003-4711-3099

Yassin Jaziri https://orcid.org/0000-0002-4842-1432 Kostantinos Tsigaridis https://orcid.org/0000-0001-5328-819X

Jun Yang ^(b) https://orcid.org/0000-0001-6031-2485 Daria Pidhorodetska b https://orcid.org/0000-0001-9771-7953

Ravi K. Kopparapu ^(b) https://orcid.org/0000-0002-5893-2471 Howard Chen () https://orcid.org/0000-0003-1995-1351 Ian A. Boutle https://orcid.org/0000-0002-1485-4475 Maxence Lefevre https://orcid.org/0000-0002-3143-9716 Benjamin Charnay ⁽ⁱ⁾ https://orcid.org/0000-0003-0977-6545

References

- Abbot, D. S. 2014, JCli, 27, 4391
- Abbot, D. S., Voigt, A., Branson, M., et al. 2012, GeoRL, 39, L20711
- Abe, Y., Abe-Ouchi, A., Sleep, N. H., & Zahnle, K. J. 2011, AsBio, 11, 443
- Adams, A. D., Boos, W. R., & Wolf, E. T. 2019, AJ, 157, 19
- Adams, S., Ford, R., Hambley, M., et al. 2019, JPDC, 132, 383
- Aleinov, I., Way, M. J., Harman, C., et al. 2019, GeoRL, 46, 5107 Altieri, F., Spiga, A., Zasova, L., Bellucci, G., & Bibring, J.-P. 2012, JGRE,
- 117, E00J08
- Amundsen, D. S., Baraffe, I., Tremblin, P., et al. 2014, A&A, 564, A59
- Amundsen, D. S., Mayne, N. J., Baraffe, I., et al. 2016, A&A, 595, A36
- Amundsen, D. S., Tremblin, P., Manners, J., Baraffe, I., & Mayne, N. J. 2017, &A, 598, A97
- Anderson, J. L., Balaji, V., Broccoli, A. J., et al. 2004, JCli, 17, 4641
- Arakawa, A. 2004, JCli, 17, 2493
- Armstrong, D. J., Gamper, J., & Damoulas, T. 2021, MNRAS, 504, 5327
- Arney, G., Domagal-Goldman, S. D., Meadows, V. S., et al. 2016, AsBio, 16, 873
- Arney, G. N., Meadows, V. S., Domagal-Goldman, S. D., et al. 2017, ApJ, 836, 49
- Bardet, D., Spiga, A., Guerlet, S., et al. 2021, Icar, 354, 114042
- Barnes, R., Luger, R., Deitrick, R., et al. 2020, PASP, 132, 024502
- Batalha, N. E., Kopparapu, R. K., Haqq-Misra, J., & Kasting, J. F. 2016, E&PSL, 455, 7
- Baxter, C., Désert, J.-M., Parmentier, V., et al. 2020, A&A, 639, A36
- Bell, T. J., & Cowan, N. B. 2018, ApJL, 857, L20
- Benneke, B., Wong, I., Piaulet, C., et al. 2019, ApJL, 887, L14
- Berné, O., & Hilaire, A. 2020, NatAs, 4, 296
- Bertrand, T., Forget, F., Umurhan, O. M., et al. 2018, Icar, 309, 277
- Bolmont, E., Libert, A.-S., Leconte, J., & Selsis, F. 2016, A&A, 591, A106 Bourne, H. R. 2018, PNAS, 115, 8647
- Bourrier, V., Lecavelier des Etangs, A., Ehrenreich, D., Tanaka, Y. A., &
- Vidotto, A. A. 2016, A&A, 591, A121
- Boutle, I. A., Joshi, M., Lambert, F. H., et al. 2020, NatCo, 11, 2731
- Boutle, I. A., Mayne, N. J., Drummond, B., et al. 2017, A&A, 601, A120
- Buenzli, E., Marley, M. S., Apai, D., et al. 2015, ApJ, 812, 163
- Bush, M., Allen, T., Bain, C., et al. 2020, GMD, 13, 1999 Butchart, N. 2014, RvGeo, 52, 157
- Cabanes, S., Spiga, A., & Young, R. M. B. 2020, Icar, 345, 113705
- Carone, L., Keppens, R., Decin, L., & Henning, T. 2018, MNRAS, 473, 4672
- Casewell, S. L., Littlefair, S. P., Parsons, S. G., et al. 2018, MNRAS, 481, 5216
- Charnay, B., Blain, D., Bézard, B., Leconte, J., & Turbet, M. 2021, A&A, 646, A171
- Charnay, B., Forget, F., Tobie, G., Sotin, C., & Wordsworth, R. 2014, Icar, 241, 269
- Charnay, B., Forget, F., Wordsworth, R., et al. 2013, JGRD, 118, 10,414

- Charnay, B., Meadows, V., & Leconte, J. 2015a, ApJ, 813, 15
- Charnay, B., Meadows, V., Misra, A., Leconte, J., & Arney, G. 2015b, ApJL, 813. L1
- Charney, J. G. 1971, JAtS, 28, 1087
- Checlair, J., Menou, K., & Abbot, D. S. 2017, ApJ, 845, 132
- Checlair, J. H., Salazar, A. M., Paradise, A., Menou, K., & Abbot, D. S. 2019, ApJL, 887, L3
- Chen, H., Wolf, E. T., Kopparapu, R., Domagal-Goldman, S., & Horton, D. E. 2018, ApJL, 868, L6
- Chen, H., Wolf, E. T., Zhan, Z., & Horton, D. E. 2019, ApJ, 886, 16
- Cho, J. Y. K., Polichtchouk, I., & Thrastarson, H. T. 2015, MNRAS, 454, 3423
- Colaïtis, A., Spiga, A., Hourdin, F., et al. 2013, JGRE, 118, 1468
- Colose, C. M., Del Genio, A. D., & Way, M. J. 2019, ApJ, 884, 138 Cosentino, R. G., Morales-Juberías, R., Greathouse, T., et al. 2017, JGRE, 122, 2719
- Covey, C., AchutaRao, K. M., Cubasch, U., et al. 2003, GPC, 37, 103
- Creasey, J. E., Forbes, J. M., & Keating, G. M. 2006, GeoRL, 33, L22814
- Crossfield, I. J. M., & Kreidberg, L. 2017, AJ, 154, 261
- Cullum, J., Stevens, D. P., & Joshi, M. M. 2016, PNAS, 113, 4278
- Debras, F., Mayne, N., Baraffe, I., et al. 2020, A&A, 633, A2
- Debras, F., Mayne, N., Baraffe, I., Goffrey, T., & Thuburn, J. 2019, A&A, 631, A36
- Deitrick, R., Barnes, R., Bitz, C., et al. 2018, AJ, 155, 266
- Deitrick, R., Mendonça, J. M., Schroffenegger, U., et al. 2020, ApJS, 248, 30
- Del Genio, A. D., Brain, D., Noack, L., & Schaefer, L. 2018, arXiv:1807. 04776
- Del Genio, A. D., Brain, D., Noack, L., & Schaefer, L. 2020, in The Inner Solar System's Habitability Through Time, ed. V. Meadows et al. (Tucson, AZ: Univ. Arizona Press), 419
- Del Genio, A. D., Way, M. J., Amundsen, D. S., et al. 2019, AsBio, 19, 99
- Demory, B.-O., Gillon, M., Barman, T., et al. 2007, A&A, 475, 1125
- Dobbs-Dixon, I., & Lin, D. N. C. 2008, ApJ, 673, 513
- dos Santos, L. A., Bourrier, V., Ehrenreich, D., & Kameda, S. 2019, A&A, 622, A46
- Drummond, B., Hébrard, E., Mayne, N. J., et al. 2020, A&A, 636, A68
- Drummond, B., Mayne, N. J., Baraffe, I., et al. 2018, A&A, 612, A105
- Drummond, B., Tremblin, P., Baraffe, I., et al. 2016, A&A, 594, A69 Dubos, T., Dubey, S., Tort, M., et al. 2015, GMD, 8, 3131
- Eager, J. K., Reichelt, D. J., Mayne, N. J., et al. 2020, A&A, 639, A99
- Edson, A. R., Kasting, J. F., Pollard, D., Lee, S., & Bannon, P. R. 2012, AsBio, 12, 562
- Ehrenreich, D., Bourrier, V., Wheatley, P. J., et al. 2015, Natur, 522, 459
- Eyring, V., Bony, S., Meehl, G. A., et al. 2016, GMD, 9, 1937
- Fauchez, T. J., Turbet, M., Villanueva, G. L., et al. 2019, ApJ, 887, 194
- Fauchez, T. J., Turbet, M., Wolf, E. T., et al. 2020, GMD, 13, 707
- Fletcher, L. N., Drossart, P., Burgdorf, M., Orton, G. S., & Encrenaz, T. 2010, A&A, 514, A17
- Forget, F., Bertrand, T., Vangvichith, M., et al. 2017, Icar, 287, 54
- Forget, F., Hourdin, F., Fournier, R., et al. 1999, JGR, 104, 24155
- Forget, F., Hourdin, F., & Talagrand, O. 1998, Icar, 131, 302
- Forget, F., & Lebonnois, S. 2013, in Comparative Climatology of Terrestrial Planets, ed. S. J. Mackwell et al. (Tucson, AZ: Univ. Arizona Press), 213
- Forget, F., Wordsworth, R., Millour, E., et al. 2013, Icar, 222, 81
- Fortney, J., Shabram, M., Showman, A., et al. 2010, ApJ, 709, 1396
- Fouchet, T., Guerlet, S., Strobel, D. F., et al. 2008, Natur, 453, 200
- Fray, N., & Schmitt, B. 2009, P&SS, 57, 2053
- Fromang, S., Leconte, J., & Heng, K. 2016, A&A, 591, A144
- Garcia, R. F., Drossart, P., Piccioni, G., López-Valverde, M., & Occhipinti, G. 2009, JGRE, 114, E00B32
- Gates, B. 2021, How to Avoid a Climate Disaster: The Solutions We Have and the Breakthroughs We Need (New York: Knopf Doubleday)
- Gierasch, P. J. 1975, JAtS, 32, 1038

Haqq-Misra, J. 2014, JAMES, 6, 950

26

- Gilli, G., Forget, F., Spiga, A., et al. 2020, JGRE, 125, e05873
- Gillon, M., Meadows, V., Agol, E., et al. 2020, arXiv:2002.04798
- Gillon, M., Pont, F., Demory, B.-O., et al. 2007, A&A, 472, L13
- Ginzburg, S., & Sari, R. 2016, ApJ, 819, 116
- Gladstone, G. R., Yelle, R. V., & Majeed, T. 2002, in Solar System Upper Atmospheres: Photochemistry, Energetics, and Dynamics, ed. M. Mendillo, A. Nagy, & J. H. Waite (Hoboken, NJ: Blackwell Publishing Ltd.), 23
- Godolt, M., Grenfell, J. L., Hamann-Reinus, A., et al. 2015, P&SS, 111, 62
- Goloub, P., Herman, M., Chepfer, H., et al. 2000, JGR, 105, 14,747
- González-Galindo, F., Bougher, S. W., López-Valverde, M. A., Forget, F., &

Hammond, M., Tsai, S.-M., & Pierrehumbert, R. T. 2020, ApJ, 901, 78

Murphy, J. 2010, P&SS, 58, 1832 Green, J. A. M., Way, M. J., & Barnes, R. 2019, ApJL, 876, L22

- Harri, A. M., Crisp, D., & Savijärvi, H. 2003, in Sixth Int. Conf. on Mars, ed. A. L. Albee & H. H. Kieffer (Pasadena, CA: NASA), 3089, https://ntrs. nasa.gov/citations/20030066730
- Hayworth, B. P., Kopparapu, R. K., Haqq-Misra, J., et al. 2020, Icar, 113770
- Heng, K., Frierson, D. M. W., & Phillipps, P. J. 2011a, MNRAS, 418, 2669
- Heng, K., Menou, K., & Phillipps, P. J. 2011b, MNRAS, 413, 2380
- Hoshino, N., Fujiwara, H., Takagi, M., & Kasaba, Y. 2013, JGRE, 118, 2004
- Hourdin, F., Musat, I., Bony, S., et al. 2006, CIDy, 27, 787
- Hu, Y., & Yang, J. 2014, PNAS, 111, 629
- Hunter, J. D. 2007, CSE, 9, 90
- Huybers, P., & Tziperman, E. 2008, PalOc, 23, PA1208
- Iro, N., Bézard, B., & Guillot, T. 2005, A&A, 436, 719
- Ivezić, Ž., Connolly, A., VanderPlas, J., & Gray, A. 2019, Statistics, Data Mining, and Machine Learning in Astronomy: A Practical Python Guide for the Analysis of Survey Data, Updated Edition, Princeton Series in Modern Observational Astronomy (Princeton, NJ: Princeton Univ. Press)
- Jablonowski, C., & Williamson, D. L. 2011, Numerical Techniques for Global Atmospheric Models (Berlin: Springer), 381
- Kane, S. R., Ceja, A. Y., Way, M. J., & Quintana, E. V. 2018, ApJ, 869, 46
- Kang, W. 2019a, ApJL, 887, 6
- Kang, W. 2019b, ApJL, 876, 5
- Kang, W. 2019c, ApJ, 884, 13
- Kass, D. M., Schofield, J. T., Michaels, T. I., et al. 2003, JGRE, 108, 8090
- Kilic, C., Raible, C. C., & Stocker, T. F. 2017, ApJ, 844, 147
- Kodama, T., Genda, H., O'ishi, R., Abe-Ouchi, A., & Abe, Y. 2019, JGRE, 124, 2306
- Koll, D. D., & Abbot, D. S. 2015, ApJ, 802, 21
- Koll, D. D. B., & Cronin, T. 2017, AGUFM, 2017, P42A-07
- Komacek, T. D., & Abbot, D. S. 2019, ApJ, 871, 245
- Komacek, T. D., Chavas, D. R., & Abbot, D. 2020, ApJ, 898, 115
- Komacek, T. D., Fauchez, T. J., Wolf, E. T., & Abbot, D. S. 2020, ApJL, 888, L20
- Komacek, T. D., Jansen, M. F., Wolf, E. T., & Abbot, D. S. 2019, ApJ, 882, 8
- Kopparapu, R. K., Ramirez, R., Kasting, J. F., et al. 2013, ApJ, 765, 131
- Kopparapu, R. k., Wolf, E. T., Arney, G., et al. 2017, ApJ, 845, 5
- Kreidberg, L., Bean, J. L., Désert, J.-M., et al. 2014, Natur, 505, 69
- Lanotte, A. A., Gillon, M., Demory, B.-O., et al. 2014, A&A, 572, A73
- Larson, E. J. L., Toon, O. B., West, R. A., & Friedson, A. J. 2015, Icar, 254, 122
- Lauritzen, P. H., Jablonowski, C., Taylor, M. A., & Nair, R. D. 2011, Numerical Techniques for Global Atmospheric Models, 80 (Berlin: Springer Science & Business Media)
- Lebonnois, S., Burgalat, J., Rannou, P., & Charnay, B. 2012, Icar, 218, 707
- Lebonnois, S., Covey, C., Grossman, A., et al. 2012, JGRE, 117, 12004
- Lebonnois, S., Hourdin, F., Eymet, V., et al. 2010, JGRE, 115, E06006
- Lebonnois, S., Lee, C., Yamamoto, M., et al. 2013, in Towards Understanding the Climate of Venus, ISSI Scientific Report Series, Vol. 11, ed. L. Bengtsson et al. (New York: Springer), 129
- Leconte, J. 2018, NatGe, 11, 168
- Leconte, J., Forget, F., Charnay, B., et al. 2013a, A&A, 554, A69
- Leconte, J., Forget, F., Charnay, B., Wordsworth, R., & Pottier, A. 2013b, Natur, 504, 268
- Leconte, J., Selsis, F., Hersant, F., & Guillot, T. 2017, A&A, 598, A98
- Lee, G., Dobbs-Dixon, I., Helling, C., Bognar, K., & Woitke, P. 2016, A&A, 594, A48
- Lee, G. K. H., Casewell, S. L., Chubb, K. L., et al. 2020, MNRAS, 496, 4674
- Lefevre, M., Turbet, M., & Pierrehumbert, R. 2021, ApJ, in press (arXiv:2104. 05559
- Lewis, N. T., Lambert, F. H., Boutle, I. A., et al. 2018, ApJ, 854, 171
- Li, J., & Goodman, J. 2010, ApJ, 725, 1146
- Lin, S.-J. 2004, MWRv, 132, 2293
- Lin, S.-J., & Rood, R. B. 1996, MWRv, 124, 2046
- Lincowski, A. P., Meadows, V. S., Crisp, D., et al. 2018, ApJ, 867, 76
- Lines, S., Manners, J., Mayne, N. J., et al. 2018a, MNRAS, 481, 194
- Lines, S., Mayne, N. J., Boutle, I. A., et al. 2018b, A&A, 615, A97
- Lines, S., Mayne, N. J., Manners, J., et al. 2019, MNRAS, 488, 1332
- Liu, B., & Showman, A. P. 2013, ApJ, 770, 42
- Liu, J., & Schneider, T. 2010, JAtS, 67, 3652
- Lopez, E. D., & Fortney, J. J. 2014, ApJ, 792, 1
- Lopez-Puertas, M., & Taylor, F. W. 2001, Non-LTE Radiative Transfer in the Atmosphere, Vol. 3 (Singapore: World Scientific)
- Lora, J. M., Kataria, T., & Gao, P. 2018, ApJ, 853, 58
- Lora, J. M., Tokano, T., Vatant d'Ollone, J., Lebonnois, S., & Lorenz, R. D. 2019, Icar, 333, 113

- Lott, F., & Guez, L. 2013, JGRD, 118, 8897
- Lovis, C., Snellen, I., Mouillet, D., et al. 2017, A&A, 599, A16
- Madden, J., & Kaltenegger, L. 2020, MNRAS, 495, 1
- Marsh, D. R., Mills, M. J., Kinnison, D. E., et al. 2013, JCli, 26, 7372

Fauchez et al.

- Mayne, N. J., Baraffe, I., Acreman, D. M., et al. 2014a, GMD, 7, 3059
- Mayne, N. J., Baraffe, I., Acreman, D. M., et al. 2014b, A&A, 561, A1
- Mayne, N. J., Debras, F., Baraffe, I., et al. 2017, A&A, 604, A79
- Mayne, N. J., Drummond, B., Debras, F., et al. 2019, ApJ, 871, 56 Meadows, V. S., Arney, G. N., Schwieterman, E. W., et al. 2018, AsBio,
- 18, 133
- Mendonca, J., & Read, P. 2016, P&SS, 134, 1
- Mendonça, J. M., Grimm, S. L., Grosheintz, L., & Heng, K. 2016, ApJ, 829, 115
- Mendonça, J. M., Tsai, S.-m., Malik, M., Grimm, S. L., & Heng, K. 2018, ApJ, 869, 107
- Menou, K. 2013, ApJ, 774, 51
- Miller, J. R., Russell, G. L., & Tsang, L.-C. 1983, DyAtO, 7, 95
- Nastrom, G. D., & Gage, K. S. 1985, JAtS, 42, 950
- National Academies of Sciences, Engineering, and Medicine 2018, in Sexual Harassment of WomenClimate, Culture, and Consequences in Academic Sciences, Engineering, and Medicine (Washington, DC: The National Academies Press), https://doi.org/10.17226/24994
- National Academies of Sciences, Engineering, and Medicine 2020, in The Impacts of Racism and Bias on Black People Pursuing Careers in Science, Engineering, and Medicine: Proc. Workshop (Washington, DC: The National Academies Press), https://doi.org/10.17226/25849
- Neale, R. B., Gettelman, A., Park, S., et al. 2010, Description of the NCAR Community Atmosphere Model (CAM 4.0), NCAR/TN-486+STR Nelson, A. 2002, J. Natl. Med. Assoc., 94, 666
- Newman, C. E., De La Torre Juarez, M., Pla-Garcia, J., et al. 2020, AAS/DPS Meeting, 52, 308.04
- Newman, C. E., Lee, C., Lian, Y., Richardson, M. I., & Toigo, A. D. 2011, Icar, 213, 636
- Nikolov, N., Sing, D. K., Burrows, A. S., et al. 2015, MNRAS, 447, 463
- Nishii, L. H. 2013, Academy of Management Journal, 56, 1754
- North, G. R., & Coakley, J. A., Jr. 1979, JAtS, 36, 1189
- Olson, S. L., Jansen, M., & Abbot, D. S. 2020, ApJ, 895, 19
- Ooyama, K. 1971, JMeSJ Ser. II, 49, 744
- Owen, J. E., & Jackson, A. P. 2012, MNRAS, 425, 2931
- Page, S. 2008, The Difference (Princeton, NJ: Princeton Univ. Press)
- Palubski, I. Z., Shields, A. L., & Deitrick, R. 2020, ApJ, 890, 30
- Parmentier, V., Showman, A. P., & Fortney, J. J. 2020, MNRAS, 501, 78
- Perna, R., Menou, K., & Rauscher, E. 2010, ApJ, 719, 1421
- Pierrehumbert, R. T. 2010, Principles of Planetary Climate (Cambridge: Cambridge Univ. Press)
- Pierrehumbert, R. T., & Ding, F. 2016, RSPSA, 472, 20160107
- Polichtchouk, I., Cho, J. Y.-K., Watkins, C., et al. 2014, Icar, 229, 355
- Pollack, J. B., Hubickyj, O., Bodenheimer, P., et al. 1996, Icar, 124, 62
- Pope, S. B. 2000, Turbulent Flows (Cambridge: Cambridge Univ. Press)
- Rasp, S., Pritchard, M. S., & Gentine, P. 2018, PNAS, 115, 9684
- Rio, C., Hourdin, F., Couvreux, F., & Jam, A. 2010, BoLMe, 135, 469
- Robinson, T. D., Meadows, V. S., & Crisp, D. 2010, ApJL, 721, L67

Rushby, A. J., Shields, A. L., Wolf, E. T., Laguë, M., & Burgasser, A. 2020,

Sainsbury-Martinez, F., Wang, P., Fromang, S., et al. 2019, A&A, 632, A114

Salazar, A. M., Olson, S. L., Komacek, T. D., Stephens, H., & Abbot, D. S.

Schmidt, G. A., Kelley, M., Nazarenko, L., et al. 2014, JAMES, 6, 141

Sellar, A. A., Jones, C. G., Mulcahy, J. P., et al. 2019, JAMES, 11, 4513

Sexton, D. M. H., Karmalkar, A. V., Murphy, J. M., et al. 2019, ClDy, 53, 989

Sergeev, D. E., Lambert, F. H., Mayne, N. J., et al. 2020, ApJ, 894, 84

Sing, D. K., Fortney, J. J., Nikolov, N., et al. 2016, Natur, 529, 59

Snellen, I., de Kok, R., Birkby, J. L., et al. 2015, A&A, 576, A59

Skamarock, W. C., & Klemp, J. B. 2008, JCoPh, 227, 3465

- Rogers, T. M., & Komacek, T. D. 2014, ApJ, 794, 132
- Rogers, T. M., & Showman, A. P. 2014, ApJL, 782, L4

AJ, 904, 124

27

2020, ApJL, 896, L16

Satoh, M. 2002, MWRv, 130, 1227

Schneider, T., & Liu, J. 2009, JAtS, 66, 579

Shallue, C. J., & Vanderburg, A. 2018, AJ, 155, 94

Shaw, T. A., & Shepherd, T. G. 2007, JAtS, 64, 190

Showman, A. P., & Polvani, L. M. 2011, ApJ, 738, 71 Showman, A. P., Tan, X., & Zhang, X. 2019, ApJ, 883, 4

Rossow, W. B., & Williams, G. P. 1979, JAtS, 36, 377

Rose, B. E. J., Cronin, T. W., & Bitz, C. M. 2017, ApJ, 846, 28 Rudolph, A., Basri, G., Agüeros, M., et al. 2019, BAAS, 51, 0101

Russell, G. L., Miller, J. R., & Tsang, L.-C. 1985, DyAtO, 9, 253

- Spiegel, D. S., Menou, K., & Scharf, C. A. 2009, ApJ, 691, 596
- Spiga, A., Guerlet, S., Millour, E., et al. 2020, Icar, 335, 113377
- Staniforth, A., & Thuburn, J. 2012, QJRMS, 138, 1
- Stevens, B., Satoh, M., Auger, L., et al. 2019, PEPS, 6, 61
- Suissa, G., Mandell, A. M., Wolf, E. T., et al. 2020, ApJ, 891, 58
- Swain, M. R., Deroo, P., Griffith, C. A., et al. 2010, Natur, 463, 637 Tan, X., & Komacek, T. D. 2019, ApJ, 886, 26
- Tan, X., & Showman, A. P. 2021, MNRAS, 502, 678
- Thrastarson, H. T., & Cho, J. Y.-K. 2010, ApJ, 716, 144
- Thrastarson, H. T., & Cho, J. Y.-K. 2011, ApJ, 729, 117
- Thuburn, J. 2008, JCoPh, 227, 3715
- Tian, F., & Ida, S. 2015, NatGe, 8, 177
- Tomita, H., & Satoh, M. 2004, FlDyR, 34, 357
- Tremblin, P., Chabrier, G., Mayne, N. J., et al. 2017, ApJ, 841, 30
- Tsiaras, A., Waldmann, I. P., Tinetti, G., Tennyson, J., & Yurchenko, S. N. 2019, NatAs, 3, 1086
- Turbet, M., Bolmont, E., Leconte, J., et al. 2018, A&A, 612, A86
- Turbet, M., Forget, F., Head, J. W., & Wordsworth, R. 2017a, Icar, 288, 10 Turbet, M., Forget, F., Leconte, J., Charnay, B., & Tobie, G. 2017b, E&PSL,
- 476, 11
- Turbet, M., Gillmann, C., Forget, F., et al. 2020, Icar, 335, 113419 Turbet, M., Leconte, J., Selsis, F., et al. 2016, A&A, 596, A112
- University of Oregon Social Sciences Feminist Network Research Interest Group 2017, Humboldt Journal of Social Relations, 39, 228, https:/ digitalcommons.humboldt.edu/hjsr/vol1/iss39/21/
- Vallis, G. K., Colyer, G., Geen, R., et al. 2018, GMD, 11, 843
- Villanueva, G. L., Smith, M. D., Protopapa, S., Faggi, S., & Mandell, A. M. 2018, JQSRT, 217, 86
- Wakeford, H. R., Visscher, C., Lewis, N. K., et al. 2017, MNRAS, 464, 4247
- Waldmann, I. P., Tinetti, G., Drossart, P., et al. 2012, ApJ, 744, 35
- Walters, D., Baran, A. J., Boutle, I., et al. 2019, GMD, 12, 1909
- Wang, H., & Wordsworth, R. 2020, ApJ, 891, 7
- Wang, J., Cheng, G. H.-L., Chen, T., & Leung, K. 2019, Journal of ganizational Behavior, 40, 693
- Watkins, C., & Cho, J. Y. K. 2010, ApJ, 714, 904
- Way, M., Scargle, J., Ali, K., & Srivastava, A. 2012, Advances in Machine Learning and Data Mining for Astronomy (London: Taylor & Francis)
- Way, M. J., Aleinov, I., Amundsen, D. S., et al. 2017, ApJS, 231, 12

- Way, M. J., & Del Genio, A. D. 2020, JGRE, 125, e06276
- Way, M. J., Del Genio, A. D., Aleinov, I., et al. 2018, ApJS, 239, 24
- Way, M. J., Del Genio, A. D., Kiang, N. Y., et al. 2016, GeoRL, 43, 8376
- Way, M. J., & Georgakarakos, N. 2017, ApJL, 835, L1
- Wei, M., Zhang, Y., & Yang, J. 2020, ApJ, 898, 156
- White, A. A., Hoskins, B. J., Roulstone, I., & Staniforth, A. 2005, QJRMS, 131, 2081
- Williams, D. M., & Kasting, J. F. 1997, Icar, 129, 254
- Wilson, R. J., Millour, E., Navarro, T., Forget, F., & Kahre, M. 2014, in Mars Atmosphere: Modelling and Observation, 5th Int. Workshop, ed. F. Forget & M. Millour (Oxford), 1304
- Woitke, P., Herbort, O., Helling, Ch., et al. 2021, A&A, 646, A43
- Wolf, E. T., Haqq-Misra, J., Kopparapu, R., et al. 2020, JGRE, 125, e06576
- Wolf, E. T., Haqq-Misra, J., & Toon, O. B. 2018, JGRD, 123, 11861
- Wolf, E. T., Kopparapu, R. K., & Haqq-Misra, J. 2019, ApJ, 877, 35
- Wolf, E. T., Shields, A. L., Kopparapu, R. K., Haqq-Misra, J., & Toon, O. B. 2017, ApJ, 837, 107
- Wolf, E. T., & Toon, O. B. 2010, Sci, 328, 1266
- Wolf, E. T., & Toon, O. B. 2013, AsBio, 13, 1
- Wolf, E. T., & Toon, O. B. 2014, AsBio, 14, 241
- Wolf, E. T., & Toon, O. B. 2015, JGRD, 120, 5775
- Wood, N., Staniforth, A., White, A., et al. 2014, QJRMS, 140, 1505
- Wordsworth, R., Forget, F., Millour, E., et al. 2013, Icar, 222, 1
- Wordsworth, R. D., Forget, F., Selsis, F., et al. 2011, ApJL, 733, L48
- Wunderlich, F., Scheucher, M., Godolt, M., et al. 2020, ApJ, 901, 126
- Yang, H., Komacek, T. D., & Abbot, D. S. 2019a, ApJL, 876, 7
- Yang, J., Abbot, D. S., Koll, D. D. B., Hu, Y., & Showman, A. P. 2019b, ApJ, 871.29
- Yang, J., Leconte, J., Wolf, E. T., et al. 2016, ApJ, 826, 222
- Yang, J., Leconte, J., Wolf, E. T., et al. 2019c, ApJ, 875, 46
- Yang, J., Liu, Y., Hu, Y., & Abbot, D. S. 2014, ApJL, 796, L22
- Yates, J. S., Palmer, P. I., Manners, J., et al. 2020, MNRAS, 492, 1691
- Young, R. M. B., Read, P. L., & Wang, Y. 2019, Icar, 326, 225
- Zhang, X., & Showman, A. P. 2014, ApJL, 788, L6
- Zhang, X., Tian, F., Wang, Y., Dudhia, J., & Chen, M. 2017, ApJL, 837, L27
- Zhang, Y., & Yang, J. 2020, ApJL, 901, L8